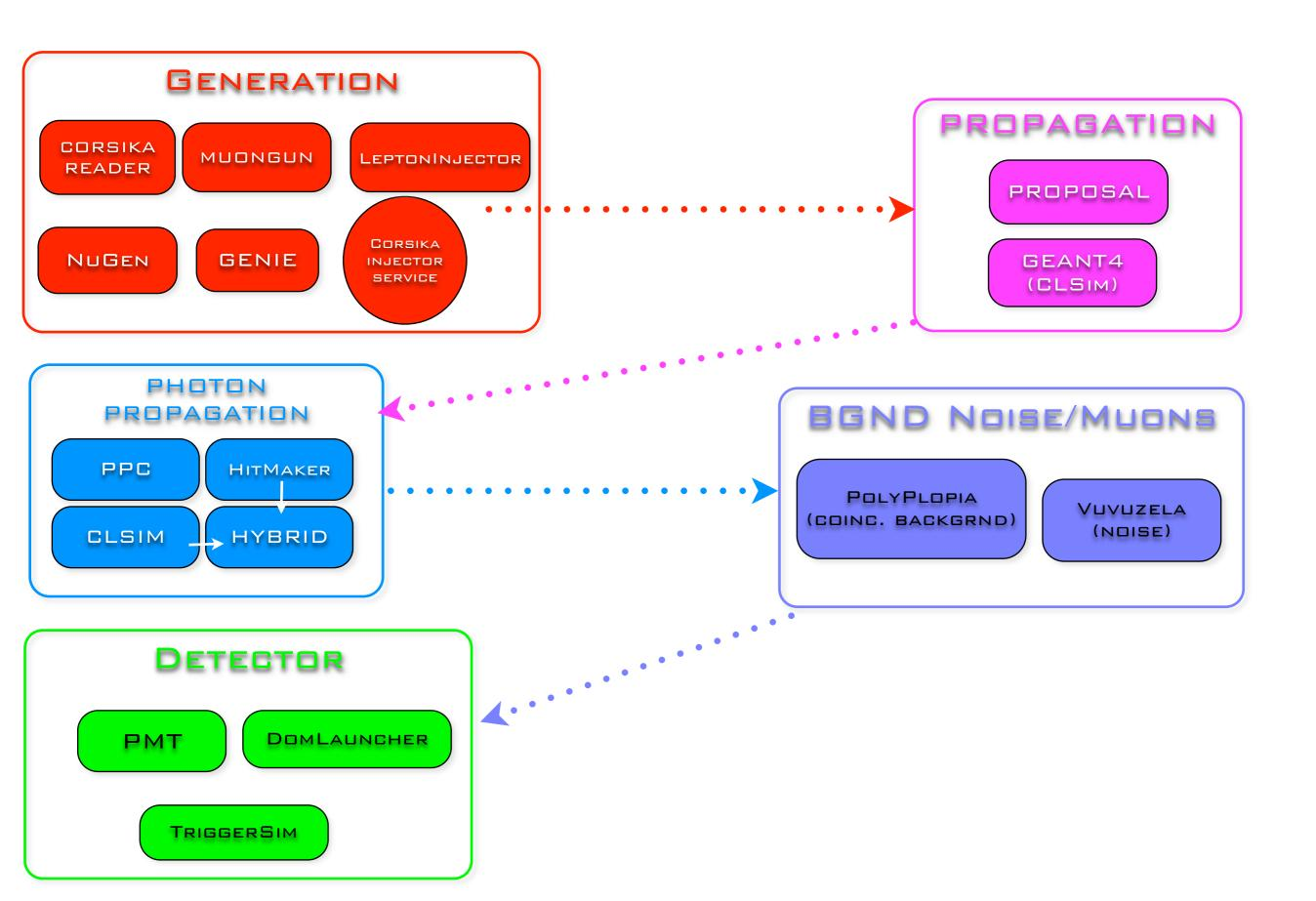
IceCube* Simulation

(*and beyond)

Software Goals

- Quality:
 - improve physics in simulation
 - improve data/Monte Carlo agreement
- Quantity:
 - improve throughput and increase statistics
 - reduce resource requirements
 - improve utilization of existing resource
- Two objectives are sometimes at odds
 - Better simulations often require more CPU, GPU, Memory
 - Balance the needs for more statistics vs. better simulation
- · Yearly simulation workshops aimed at strategies for achieving these goals

The IceCube Simulation Chain



Generators

Cosmic-ray Air Showers:

- CORSIKA (FORTRAN stand-alone)
- corsika-reader: IceTray reader for standard format
- CorsikalnjectorService (IceTop)
- ▶ DYNSTACK CORSIKA Optimized Module with C++11 plugin

Muons:

- MuonGun: parametrization of flux of atm. muons under the ice.
 - Requires updated parametrization

Neutrinos:

- neutrino-generator: injects neutrinos, propagates them through Earth, forces interaction in detector volume.
- genie-icetray: detailed simulation of neutrino interactions with GENIE.
 (Used for low-energy simulations)
- ▶ LeptonInjector / NuFSGen: weighted leptons+weights to account for flux models, interaction models, in-earth propagation, etc.

CORSIKA

DYNSTACK (Kevin Meagher UW-Madison) -

Current generation module and weighting checked against standard (legacy) simulation. Not yet in production. Testing in grid. Included in next software release.

Server socket configuration fixed; simulation now running efficiently with 4:1 CPU:GPU cores. S-frame contains all needed information for weighting (no need to query simprod database). Open call to get involved in developing biased sampling.

IceTop -

To do: implementation of DYNSTACK module to do G4 tank simulation directly before discarding EM shower component.

CORSIKA8 (Antonio Augusto Alves Junior - KIT) -

Development guidelines outlined in *R. Engel et al., Comp.Soft. Big Sci. 3 (2019) 2.* Once released, will replace current DYNSTACK library.

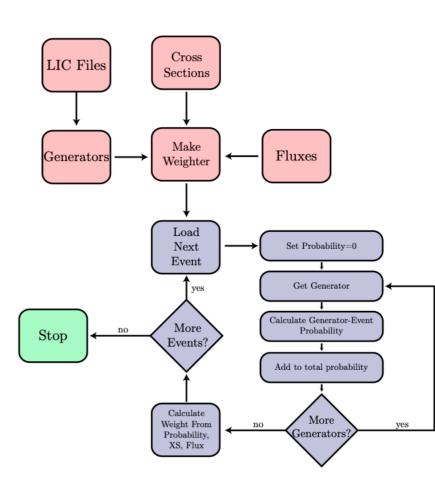
Pending Tasks:

- Implement IceTop module. We discussed a dedicated workshop with people involved.
- Implement DYNSTACK biasing schemes.
- Update DYNSTACK module to support CORSIKA8 (when released)

Lepton Injector / Lepton Weighter (Carlos A. Argüelles , C. Weaver, B. Smithers, and A. Schneider)



- Current inconsistencies between LW and NuGen samples (possibly due to be a calibration file for LW).
- Currently weighting Range+Volume mode simulations of the same flavor is not trivial.
- More cross section splines tables have not yet been made available.
 Some discussion on storing LI info in LIC files vs. S-Frames.
- LW needs some work in terms of documentation and user friendliness



SnowStorm

Efficient propagation of systematic uncertainties from calibration to analysis with the SnowStorm method in IceCube

M.G. Aartsen et al JCAP10(2019)048

DOI: 10.1088/1475-7516/2019/10/048

Erik Ganster

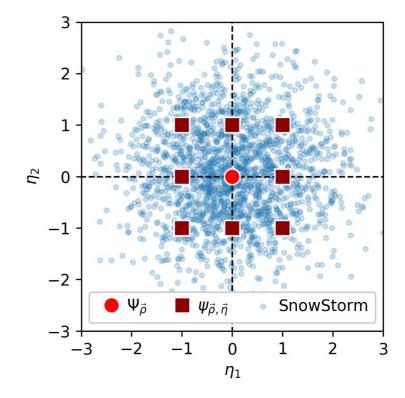
Why new MC and why SnowStorm?

- Lots of changes/updates since last large-scale MC production (at least DiffuseNuMu is based on 2012 MC):
 - New ice models: Spice3.2.1
 - New SPE templates
 - New software tools

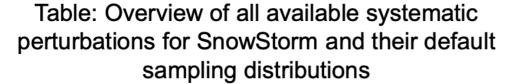
– ..

➤ Large collaborative effort to produce new MC sets

Systematic	Baseline Value	Sampling Distribution	Range	
IceWavePlusModes		2x 12 Gaussians		
Scattering	1.0	uniform	[0.9, 1.1]	
Absorption	1.0	uniform	[0.9, 1.1]	
AnisotropyScale	1.0	uniform	[0.0, 2.0] (= 0-15%)	
DOMEfficiency	1.0	uniform	[0.9, 1.1]	
HoleIceForward_Unified	p0 0.0 p1 0.0	uniform	p0 [-1.0, +1.0] p1 [-0.2, +0.2]	



 SnowStorm short: Continuos variation of nuisance parameters (detector systematics) (blue) instead of discrete sets for specific values (red)





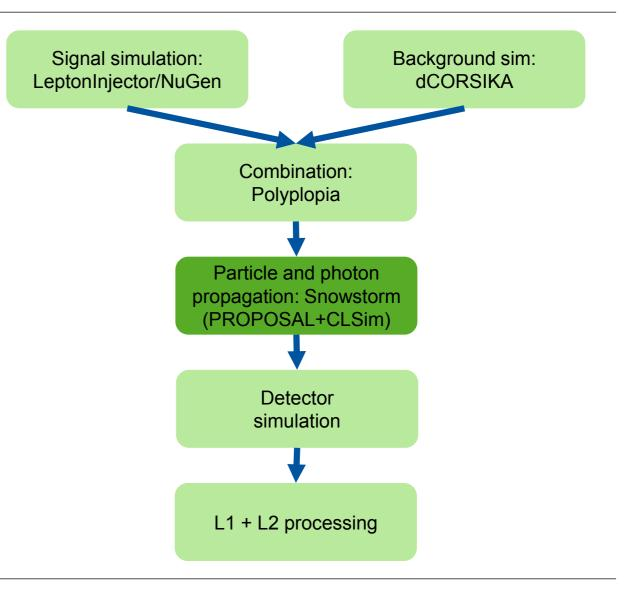


SnowStorm

Erik Ganster

SnowStorm Simulation Chain – SnowStorm

- Based on "standard" simulation chain
- Merge of signal+background I3MCTrees before any particle or photon propagation
 - → Ensures that all particles get treated/propagated with the exact same parameters/settings further on
- ➤ Main SnowStorm simulation step:
 - > Particle (muon) propagation with PROPOSAL
 - ➤ Photon propagation using CLSim
- ➤ Perturbing the ice model properties for chunks of frames using the *SnowStorm perturber*

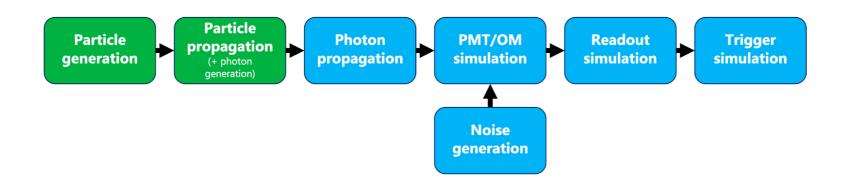






Upgrade/Gen2 Simulation chain (Tom Stuttard)

There is currently a working end-to-end simulation for upgrade but there are plenty of placeholders and hacks.



CISim/PPC (DEgg, mDOM):

Currently limited to spherical sensors of comparable size to IceCube DOMs.

- mDOM simulation modelled as flat disks on the surface of a sphere with wavelength and angular acceptance per PMT glass and gel taken into account.
- DEgg: currently modeled as 2 spherical PTMs.

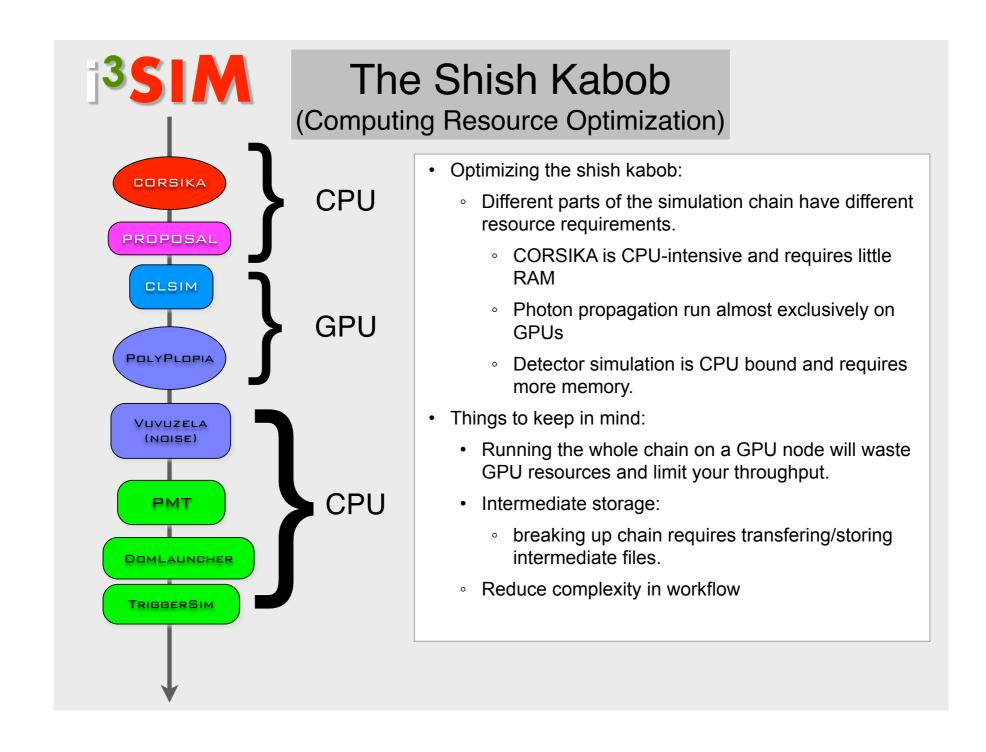
Noise:

No current plans to develop noise parameterization (as we did for IceCube DOMs). Instead generate GEANT4 noise simulations of radioactive decay and glass scintillation on the PTM and pressure sphere glass. The noise module would then just sample hits from these simulations.

Tasks: Lots of work to do. See task list in backup slides We are incorporating upgrade simulation/software into general software calls. Alternating on topics.

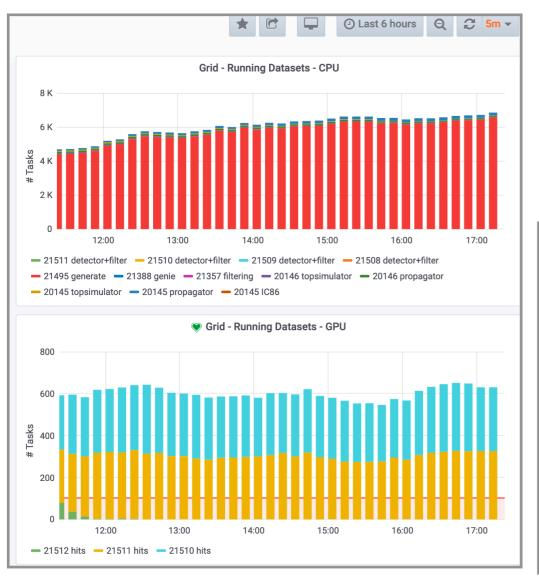
SCAP Recommendation 2018-9

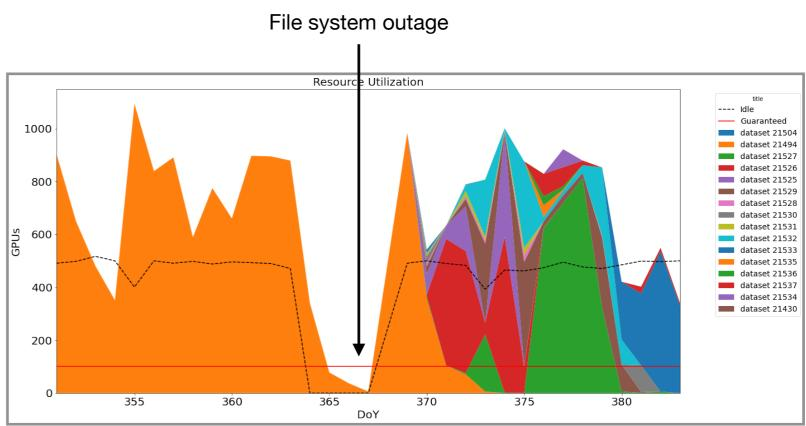
Efforts should continue in a highly focused manner in order to maintain workflows which can run efficiently on systems where IceCube can request resources. This requires work on the workflows themselves, but also on monitoring and job scheduling and on the handling of intermediate results.



Resource Utilization

- Use of opportunistic resources has increased
- Combination of CPU-intensive datasets and GPU intensive datasets seems to utilize resources maximally.
 - Simpler workflows better than complex DAGs
 - Longer tasks (but not too long)
 - Reduce intermediate storage requirements, improved data compression (zstd)

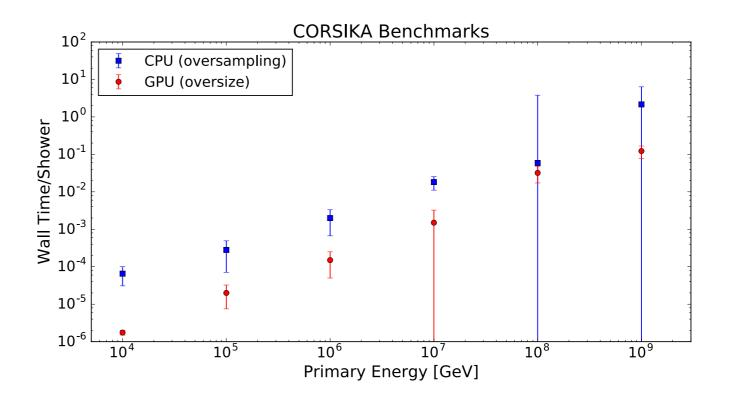


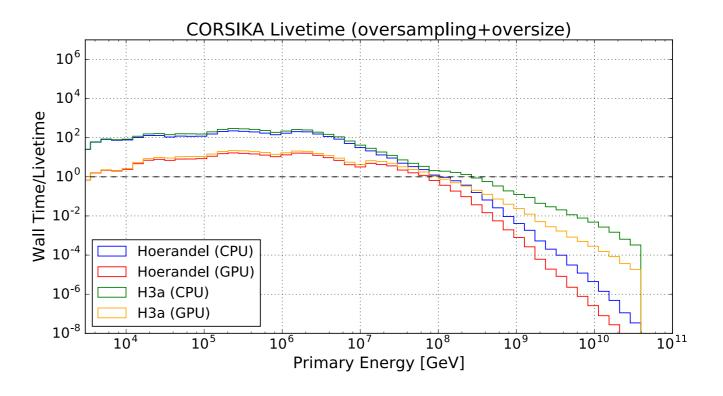


Optimization Schemes

- Strategies such as event oversampling and DOM oversizing can speed up performance by large factors
- Systematic timing effects and GPU efficiency currently prevent us from taking full advantage of DOM oversizing.

	Original	Optimization	Improvement Factor
CPU	14714	3516	4.18
GPU	4451	336	13.25

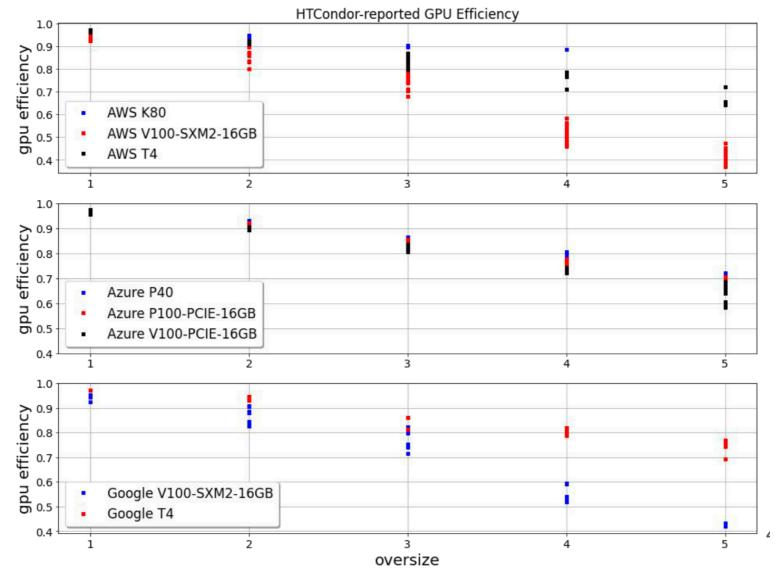




Optimization Schemes

Oversizing speeds up photon propagation but with fast GPUs this actually leads to an underutilization of GPU since threads can't be fed data fast enough and large memory usage resulting from frame buffering.

Currently, most simulation use oversize=1 (except at HE)



Possible to simulate direct hole ice propagation given that we are doing oversize=1.

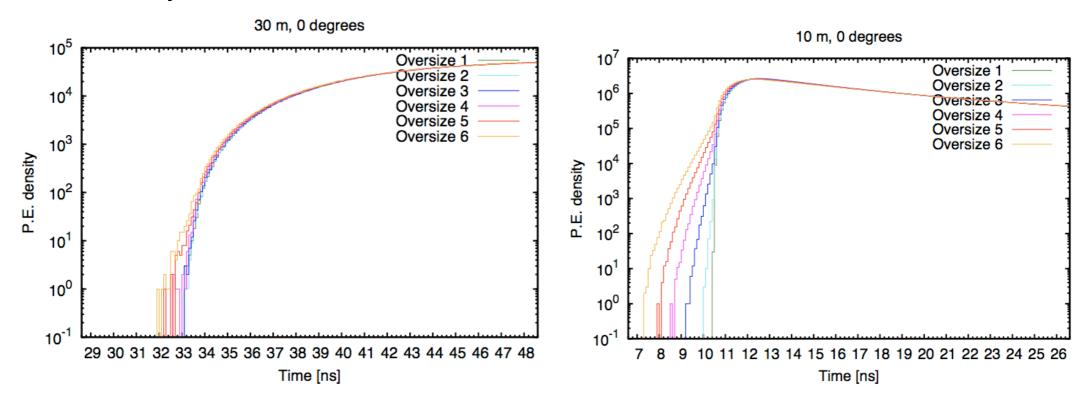
GPU efficiency:

One way to improve GPU utilization is to share a single CISim server with multiple clients. One complication that arises in this model is a lack of determinism from random number generators for CISim (multi-client) determinism

Jakob's current solution is Random123 with an efficiency impact 40% but other possibilities include mall state non-cryptographic RNG.

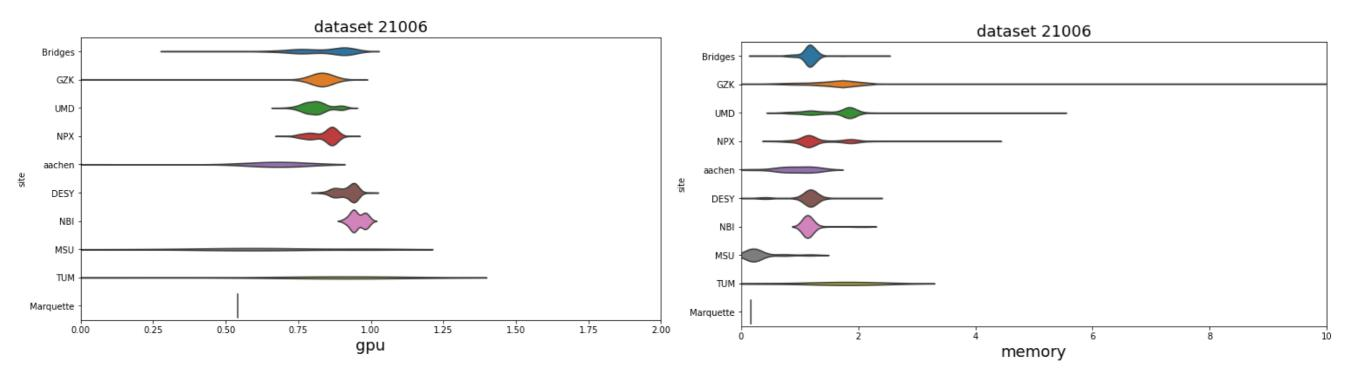
Revisit DOM oversizing.

Introduces systematic errors in time distributions.



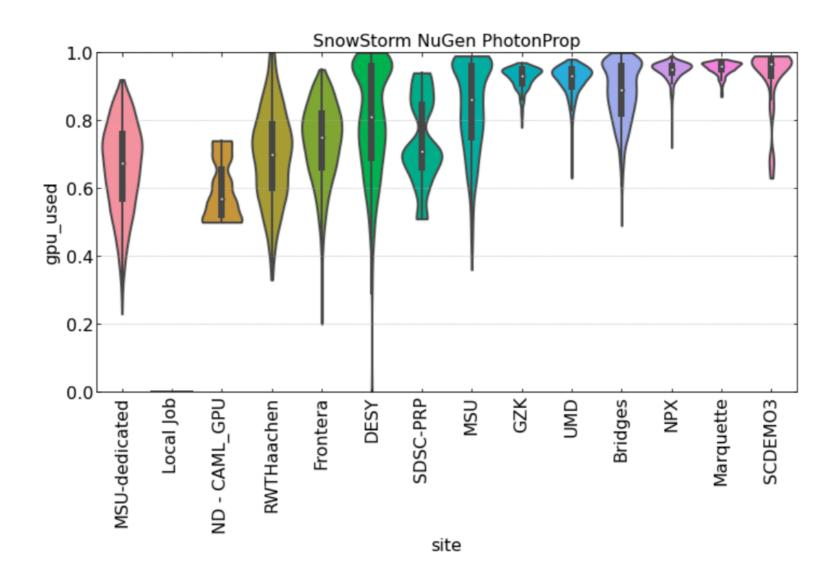
Benchmarks and Optimization of Datasets

- One of the issues with benchmarking and optimizing dataset configurations for GPU performance is the variance in GPU models.
- Datasets that perform well on some models have a much worse performance on others.
- Proposed solution for GPU utilization prediction:
 - Define a scaling factor for each model
 - Pyglidein runs benchmarks on GPUs to determine this ahead of time.
 - Check GPU model, refer to scaling factor.



Example: **SnowStorm** (Eric Ganster):

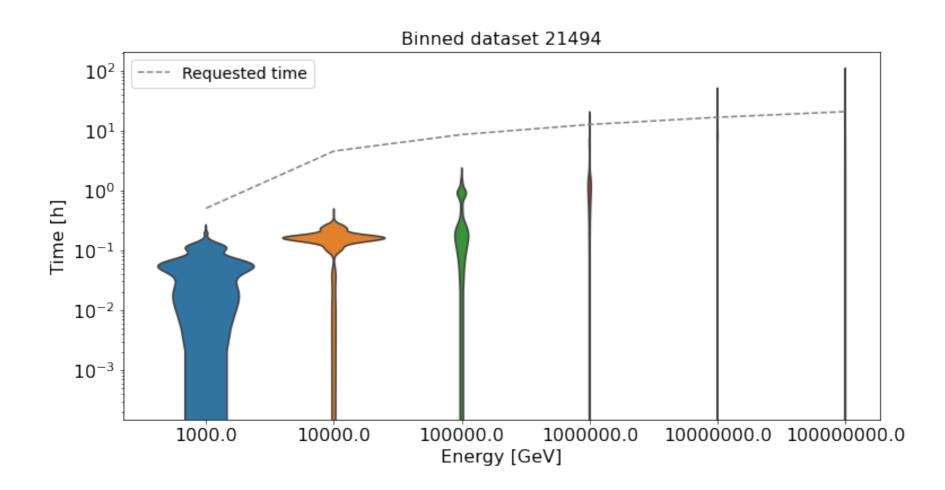
optimized configuration on a subset of GPUs but efficiency varies widely depending on the GPU model.



Predictive Resource Scheduling

Zeroth order optimization: Energy Binning

- The total GPU runtime depends on the total deposited charge
- The total deposited charge is weakly dependent on the primary energy
- A current approach is to roughly estimate the maximum runtime of each job if we break the spectrum into energy bins



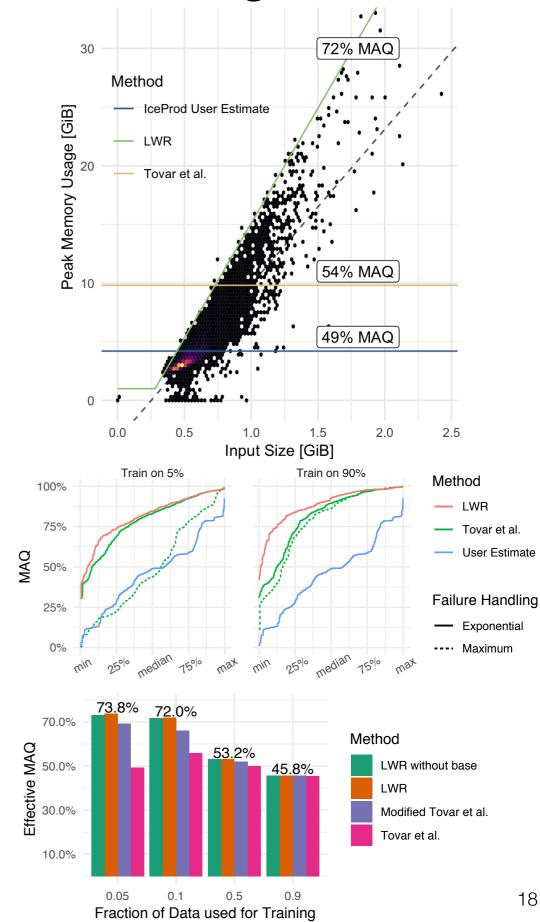
Predictive Resource Scheduling

Carl Witt <wittcarx@informatik.hu-berlin.de>
Jakob van Santen <jakob.van.santen@desy.de>
Ulf Leser <leser@informatik.hu-berlin.de>

- Low-wastage regression can improve memory allocation quality for IceProd jobs by nearly 50%.
- Largest improvement when memory requirement can be predicted from upstream tasks
- Black-box, online method: no knowledge of the task content or initial benchmarking needed
- Next steps:

DESY

- Present at HPCS 2019
- Implement requirement prediction in IceProd2 (who, when?)
- Gather more log data from newer IceProd2 releases (memory use wasn't collected for nearly a year)
- Investigate predictions based on dataset config (i.e. meta project version, generator, number of events, energy range, etc)



Simulation Coordination

 Role of Simulation Coordination shifting from away from a centrally managed production

- New aim is to coordinate WG-driven production:
 - Storage allocation
 - CPU/GPU utilization (adjust priorities)
 - Coordination between WG needs.
 - Large-scale common productions such as CORSIKA and MuonGun are still centrally managed.



Home-

Simulation Request Form

SmartSheets

Wiki Mad-Dash

Grafana Monitor

Weighting

Simulation Requests

Show completed requests	
LeptonInjector - SnowStorm	Not Started
GENIE simulations	In Progress
Muon Gun: single muons	In Progress
Complete old IceTop simulations	In Progress
Process AWS test to L2	In Progress
Gen2 CORSIKA simulations	Testing
GENIE Systematics variations	Testing
Re-filter 2012 CORSIKA (2016)	Partial
LE CORSIKA Systematics	Complete
NuGen Systematics Production	Complete

Datasets

IT81:2012

CORSIKA-ice-top (8)

CORISKA (13)

IC86:2016

neutrino-generator (25)

MuonCun (5)

Sim-Prod Requests



Home

Simulation Request Form-

SmartSheets

Wiki

Mad-Dash

Grafana Monitor

Weighting

Simulation Request Form

Simulation Dataset Request

Is simulation data you need for your analysis missing? Place your request and we'll see if data files already exist or if it needs to be produced.

*Obligatorio

Dirección de correo electrónico *

Tu dirección de correo electrónico

Your name *

Tu respuesta

Your status *

O Undergraduate student

Sim-Prod Requests



Home

Simulation Request Form

SmartSheets-

Wiki

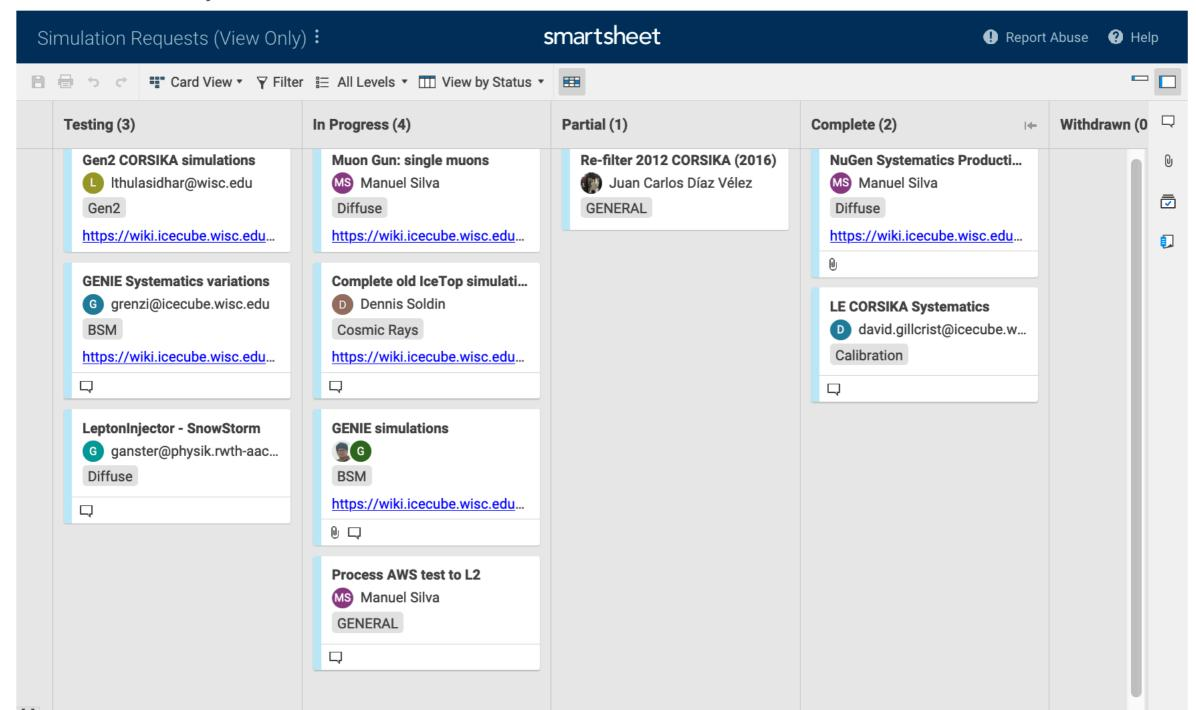
Mad-Dash

Grafana Monitor

Weighting

22

Simulation Request Smartsheets



"generalized" set with static cylinder injection surface. This is very expensive computationally, but everyone can use it. Will take highest priority in simprod once NuGen sample is done. No plans to store photons since the memory requirement is too expensive.

• Working Group: Diffuse

• Status: In Progress

• Priority: 3

• Submitted: 2020-04-18, Completed: N/A

• Requester: Manuel Silva

• Analysis: ESTES/MESE/GENERAL

• Documentation: https://wiki.icecube.wisc.edu/index.php/ESTES

Comments

Stats

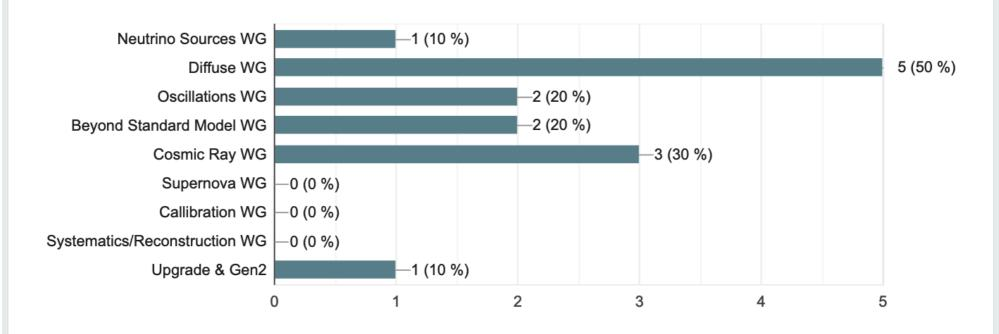
Dataset	Status	Completed	Processing	Errors	Progress
21315	complete	15000	0	0	100.00%
		• .	f E^-2, using spice_3.2.1 CLSim with gy range of 1e5 GeV < Emu < 1e9 (
21316	errors	39995	0	5	99.99%
	Level 2 (pass2) IC86.2016 MuonGun with weighted spectrum of E^-5 , using spice_3.2.1 CLSim with scat= $+0$,abs= $+0$ with with angsens_unified p0=0.0 p1=0.0 with domeff=1.0. Energy range of 1e4 GeV < Emu < 1e5 GeV.				
21317	errors	19994	0	6	99.97%
	Level 2 (pass2) IC86.2016 MuonGun with weighted spectrum of $E^-4.5$, using spice_3.2.1 CLSim with scat= $+0$,abs= $+0$ with with angsens_unified p0=0.0 p1=0.0 with domeff=1.0. Energy range of 5e3 GeV < Emu < 1e4 GeV.				
21318	processing	99975	1	24	99.98%
	Level 2 (pass2) IC86.2016 MuonGun with weighted spectrum of E^-4.5, using spice_3.2.1 CLSim with scat=+0,abs=+0 with with angsens_unified p0=0.0 p1=0.0 with domeff=1.0. Energy range of 1e3 GeV < Emu < 5e3 GeV.				
21319	processing	34157	17914	7929	56.93%

Backup

Simulation Survey Juan Carlos Díaz Vélez

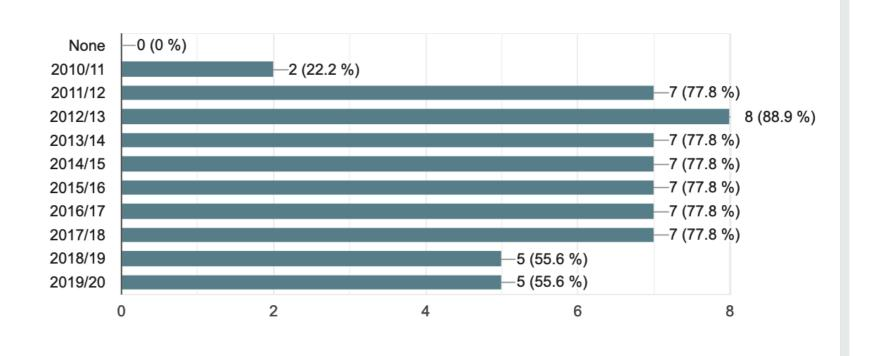
Which working groups do you belong to?

10 respuestas



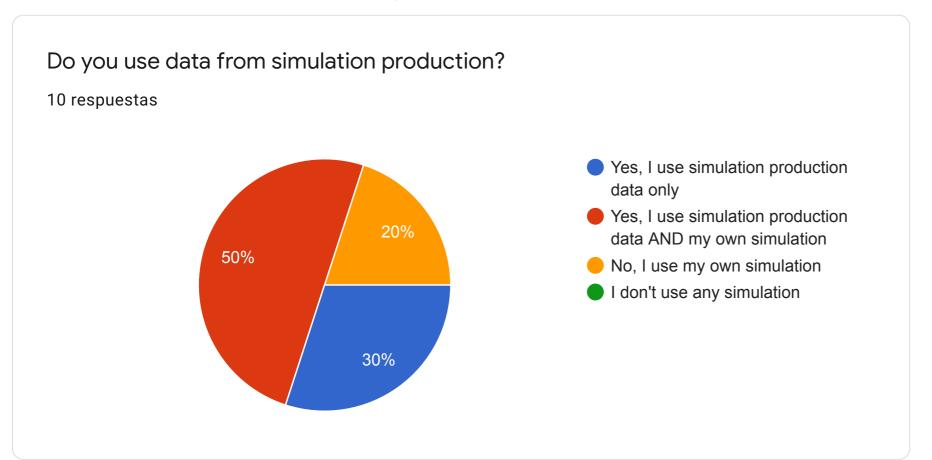
Which years of data are you working on? (check all that apply)

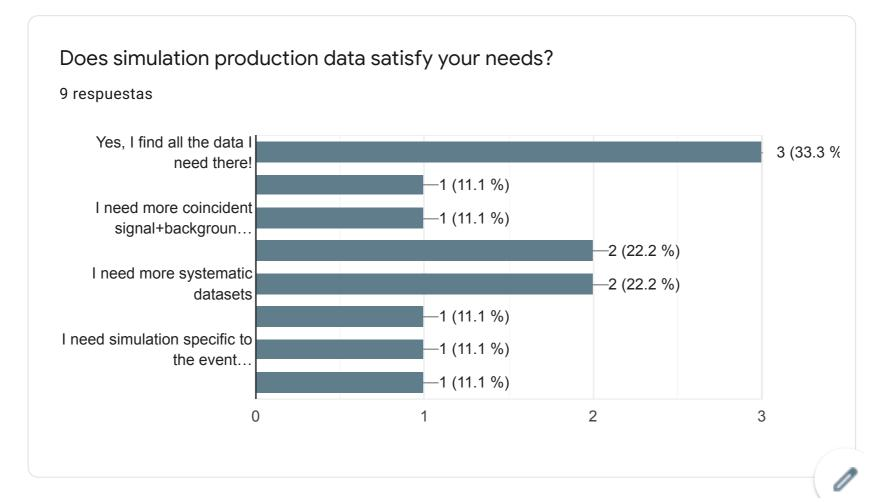
9 respuestas

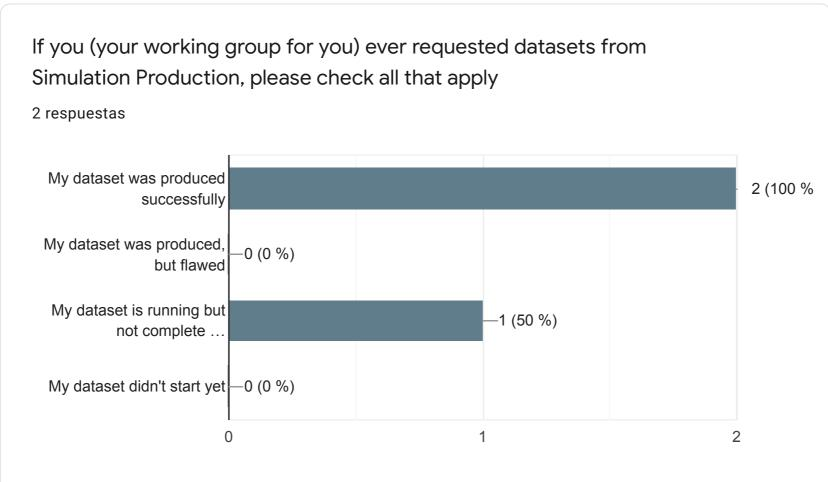


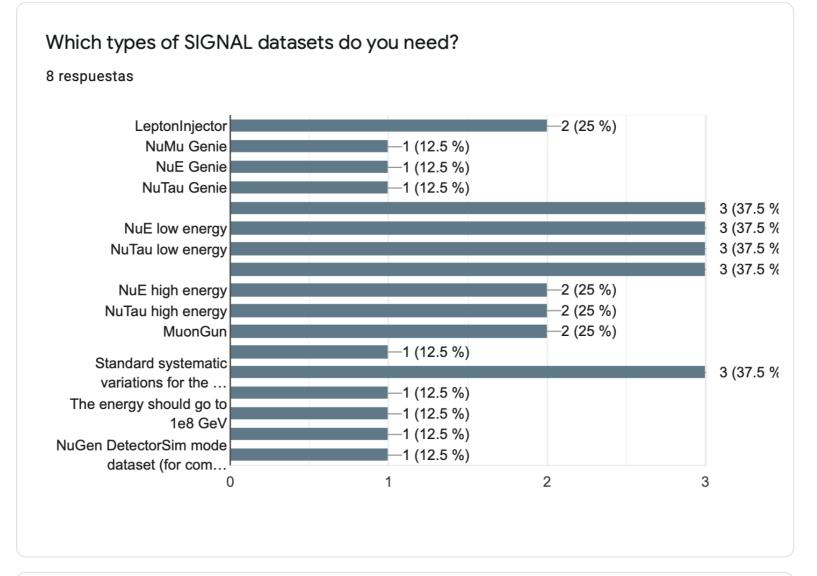
Is simulation data crucial for your analysis? 10 respuestas Yes, definitely No, not at all Would be good to have some simulation

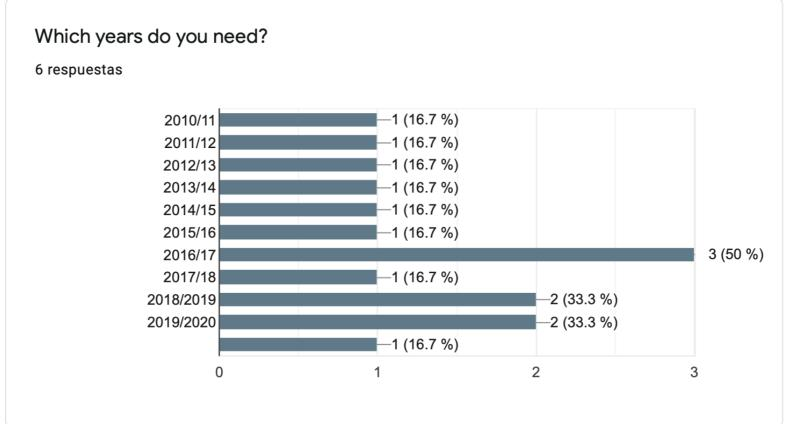
Simulation Production data: current usage

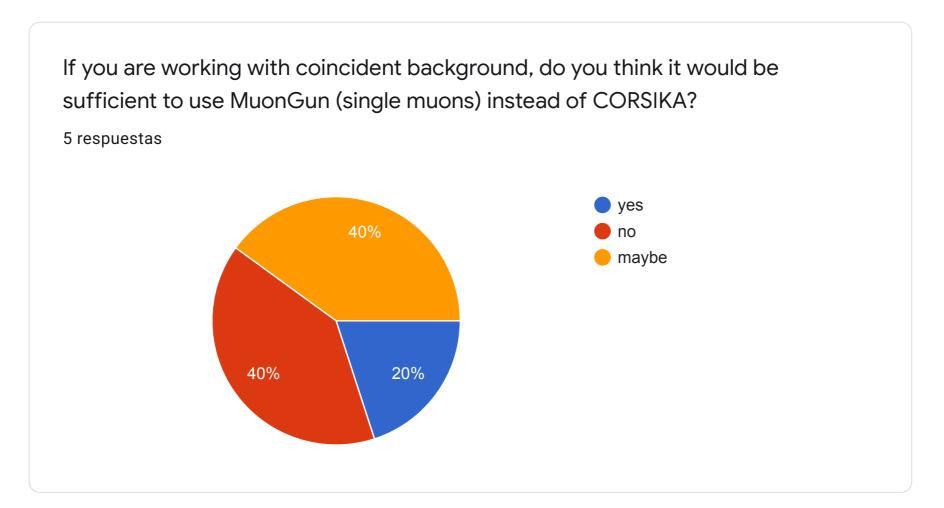


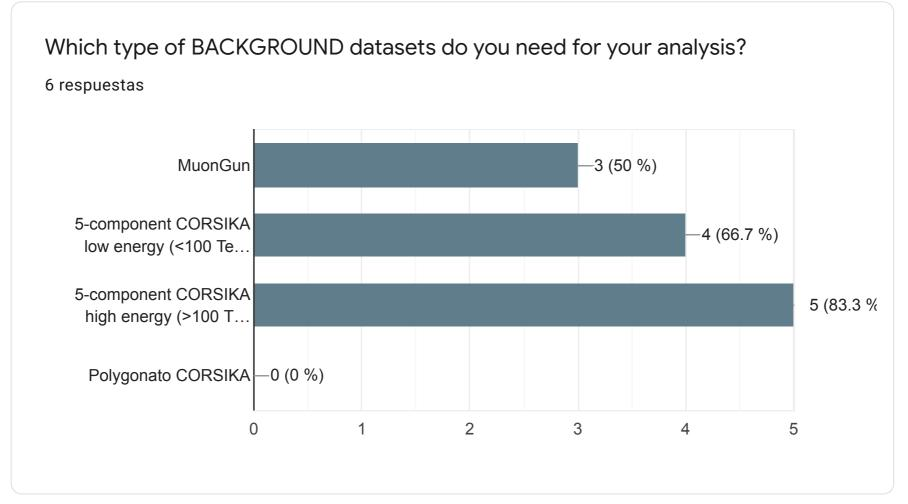


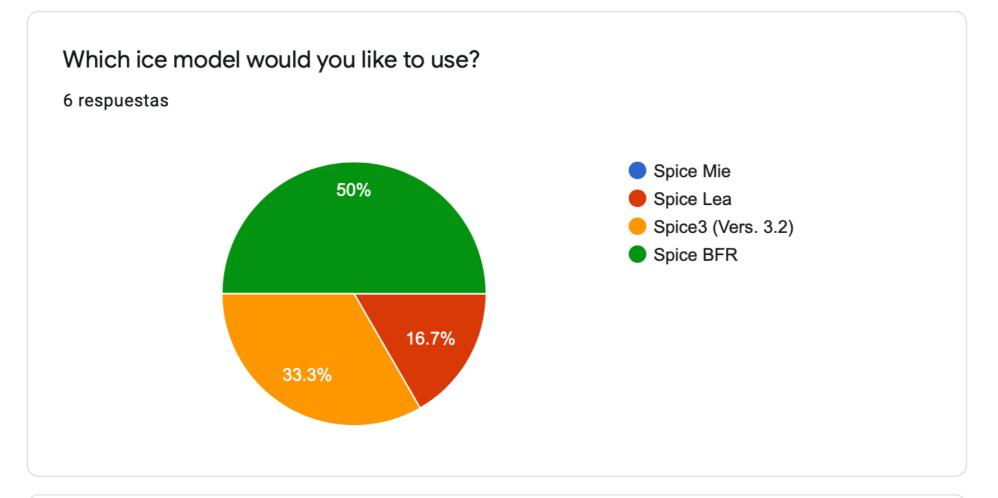


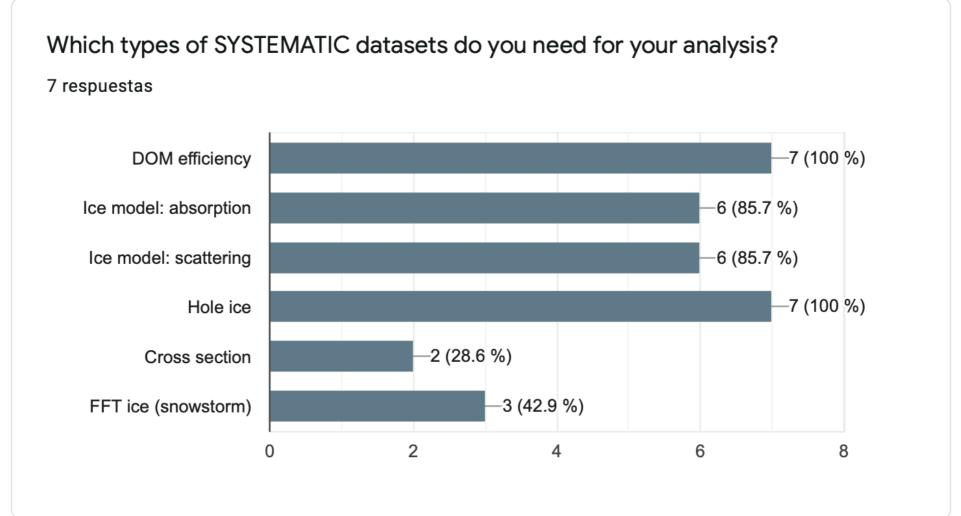












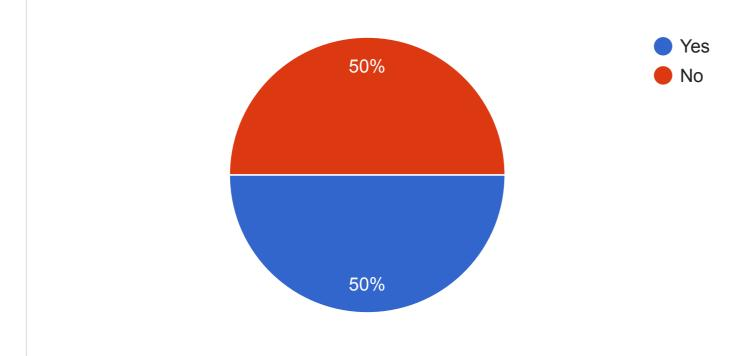
Please specify any other datasets that would be useful for you that were not covered above

0 respuestas

Todavía no hay respuestas para esta pregunta.

Would you like SimProd to take care of the production of any of the above datasets? (we will contact you if you check yes, so please make sure you stated your name in the beginning of this form)

4 respuestas



Non-SimProd simulations

Please specify the properties of your dataset(s) (signal/background, flavor, energy, etc.)

4 respuestas

Nutau Analysis: Muongun background (medium energy)
EHE Analysis (work in progress): Very high energy NuE, NuMu, NuTau (+ eventually E^-1 CORSIKA)

Dark matter signal from the center of the Earth, all flavors, energy depending on the dark matter mass (<10 TeV in any case)

I produce the low energy muongun targerted for deepcore. (This is the background for our analysis/WG. Josh Hignight previously and Wing Ma currently produce the genie simulation for our analysis/WG.)

signal simulation for realtime analyses

Do you use any simplifications/tricks to speed up your simulation? Please specify. ³ respuestas

Nutau Analysis: Throw away a fraction of events after muon propagation based on energy losses

EHE Analysis: Some approximations + table based photon propagation

I use the star pattern to simulate the event instead of the detector physical location

Yes, we use the inner target cylinder feature in MuonGun to target the DeepCore volume. We also use a KDE I developed to target the portions of energy/coszen phase space that are most likely to survive our event selection and be present in our final level sample. http://code.icecube.wisc.edu/svn/sandbox/kleonard/kde_filter/

If you checked "I had special requirements that couldn't be handled by SimProd." above, please specify.

3 respuestas

See the speedup section above, let me know if you have any further questions about this

LeptonInjector

There is lot of optimization involved in choosing the desired target cylinder settings and energy/coszen KDE settings for DeepCore, so we (Andrii Terliuk previously, but now myself) had to learn how to produce MuonGun so we could create small test sets to explore these parameters and determine what was appropriate for our analysis. Then once we had picked our settings, it was easy enough to just plug them back in and launch the production of a full set. My understanding is that SimProd could help with the last part (making the final set once we know the desired settings), but by that point most of the groundwork was already complete so it was easier to just finish it ourselves.

Let us know what you think!

4 respuestas

The wikipage https://wiki.icecube.wisc.edu/index.php/Simulation_Production#Datasets can be more detailed and updated. For example, dataset 11820 can't be located on cobalt.

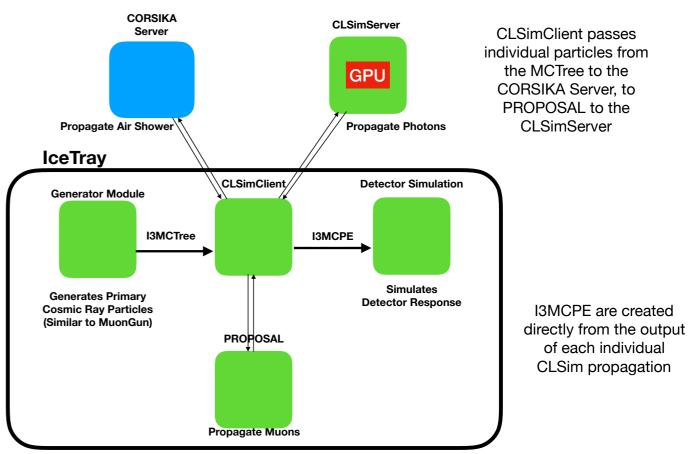
Thanks!

I am not sure if I qualify for this feedback.

can we have filters on iceprod2 website to select a specific generator or generation year? with old ice-rod it was easy, now it's hard to find what I want!

DYNSTACK CORSIKA

Kevin Meagher & Jakob van Santen



- Replaces CORSIKA's post-reaction particle stack with a C++11 plugin
- General API for doing things like the neutrino kill threshold, plus helpful extras (take configuration from the steering card, manipulate event headers/trailers, etc)
- In mainline CORSIKA since 7.56 (modulo typos)
- Write plugins in C++11 without touching corsika.F, depend only on the standard library
- Build a better CORSIKA for in-ice background simulation.
- Reduce memory and disk requirements for high energy simulations.

Analysis-specific, targeted background simulation

MuonGun (IceCube implementation of MUPAGE)

arXiv:0907.5563v1 [astro-ph.IM] 31 Jul 2009

PROCEEDINGS OF THE 31st ICRC, ŁÓDŹ 2009

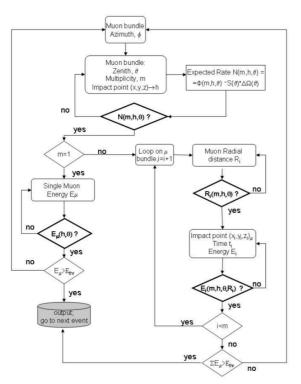
Atmospheric MUons from PArametric formulas: a fast GEnerator for neutrino telescopes (MUPAGE)

M. Bazzotti*, S. Biagi*[†], G. Carminati*[†], S. Cecchini*[‡], T. Chiarusi[†], A. Margiotta*[†], M. Sioli*[†] and M. Spurio*[†]

*Dipartimento di Fisica dell'Università di Bologna, Viale Berti Pichat 6/2, 40127 Bologna, Italy

† INFN, Sezione di Bologna, Viale Berti Pichat 6/2, 40127 Bologna, Italy

‡INAF-IASF, Via Gobetti 101, 40129 Bologna, Italy



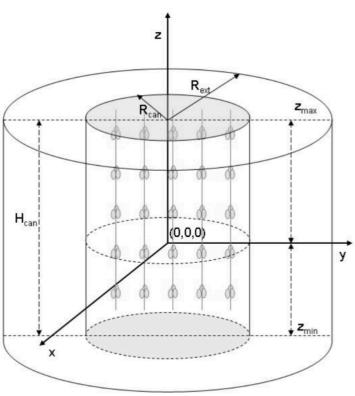


Fig. 1: Sketch of some input parameters. The cylinder surrounding the instrumental volume is the can, with radius $R_{\rm can}$ and height $H_{\rm can}$. The events are generated on an extended can with $R_{\rm ext}$. The origin of the coordinate system does not have to be located at the center of the detector. The lower disk is at a depth $H_{\rm max}$ with respect to the sea/ice surface.

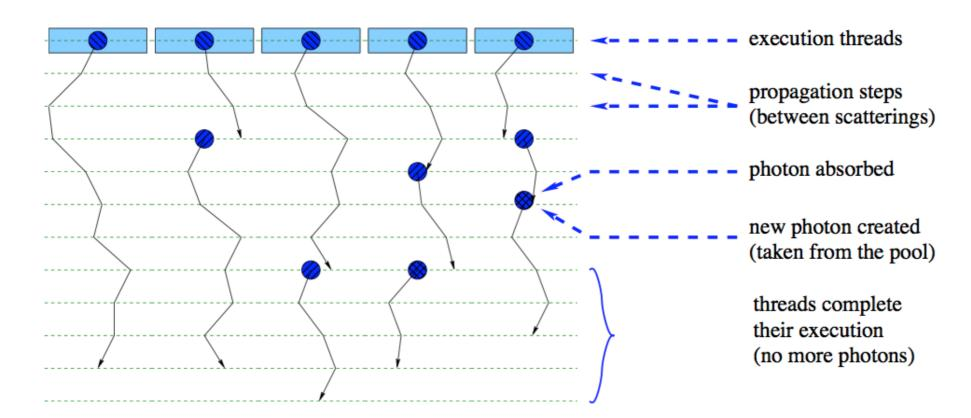
MuonGun - Software is stable but parameterizations need to be updated. Re-parametrization with SIBYLL 2.3c. This requires a large volume of CORSIKA simulation (no photon propagation). In the past this was accumulated over many datasets in f2k format.

- Current parametrization based on SYBILL 2.1
- MuonGun parametrization needs to be updated with new hadronic interaction models.
- This requires quite a bit of CORSIKA which in the past was produced and saved in f2k format as a side effect of standard production.
- We are in the process of producing CORSIKA showers in I3 format as a backfill on CPU nodes.

Photon Propagation

- μ energy lost + cascades → photons → p.e.
 - Photon propagation : ice properties + PMT response + DOM glass/gel
 - Direct photon tracking (CLSim, PPC)
 - Pre-generated lookup splined table :
 - I3PhotonicsHitMaker
 - Amplitude and time distribution
 - Hybrid photon tracking
 - HitMaker + CLSim

- PPC originally written for CUDA libraries
- CLSim written for OpenCL
- PPC ported to OpenCL
- CLSim ported to CUDA
- New emerging technologies:
 - HIP, SyCL, OneAPI, C++20/23



Single Photo-Electron Templates

SPE Templates:

The individual in-ice DOM single photon charge distributions.

The SPE Templates are now used in our simulation.

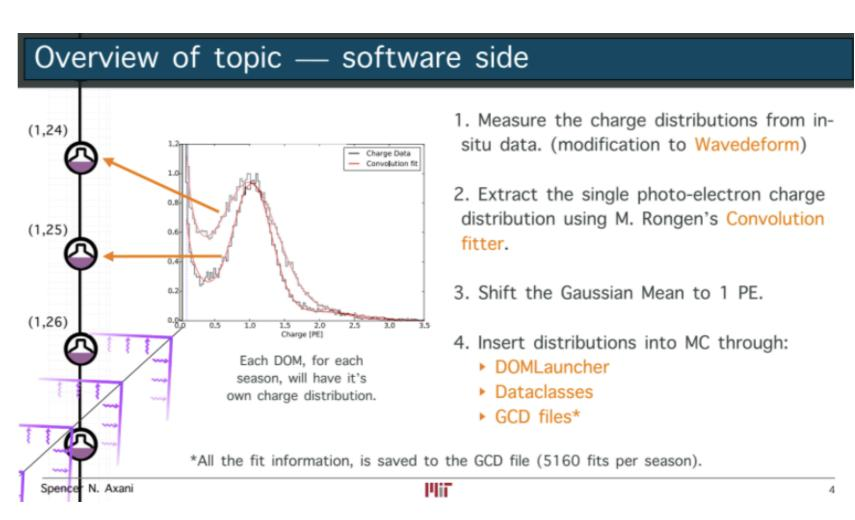
We expect that including the SPE Templates will introduce a shift in the efficiency of ~130%.

Code has been reviewed and approved and is currently part of the standard simulation.

Updated noise parameters in Vuvuzela due to change.

Spencer N. Axani

saxani@mit.edu



38

Upgrade/Gen2

DOM Simulation:

PMTResponse uses PTM base class.

Specific PTM Classes implemented:

- HamamatsuR7081_02PMT (IceCube IceTop PDOM)
- HamamatsuR5912_100PMT (DEgg)
- HamamatsuR15458_02PMT (mDOM)

DOM Launcher: electronics to be implemented in the future. Separate module. Readout electronics have been under development. Currently very simple placeholder in simulation for all new sensors:

Merge pulses within 10ns.

10 ns pulse width for all pulses.

Realistic DOM frontend simulation and pulse reconstruction under development (Leander Fischer).

There has also been some development of GEANT4 OM models:

mDOM (Münster), DEgg (Chiba), and a generic system for many OM types (Nahee Park).

Tasks: Lots of work to do. See task list in backup slides

We are incorporating upgrade simulation/software into general software calls. Alternating on topics.

Parallelization

- Our current model is already optimally parallel for CPU performance.
- We basically have multiple instances of IceTray running (1 per core) on a node (i.e. embarrassingly parallel)
- Any amount of parallelization involving inter-process communication and locking will reduce performance.
- There are some non-CPU performance reasons to parallelize, namely RAM limitations.
 - You could reduce memory utilization by sharing tables, splines, etc.
- One of the limitations in using threads in IceTray is the Global Interpreter Lock (GIL) in boost-python.
- This is called whenever entering Python and can lead to deadlock when used in combination with thread locks.
- Another issue is determinism from calls to random number generators. This
 can be addressed by using parametrized RNGs that can produce very large
 number of independent threads and assign a separate thread to each
 atomic computing task.

Parallelization

Event-level parallelism

- This is essentially what we are doing now.
- You could improve things by sharing memory between threads (or processes prior to fork()).
- Driver module reads input file and dispatches events to workers round-robin.
- Nathan wrote an implementation of this a few years ago:
 - http://code.icecube.wisc.edu/svn/sandbox/nwhitehorn/i3mpi

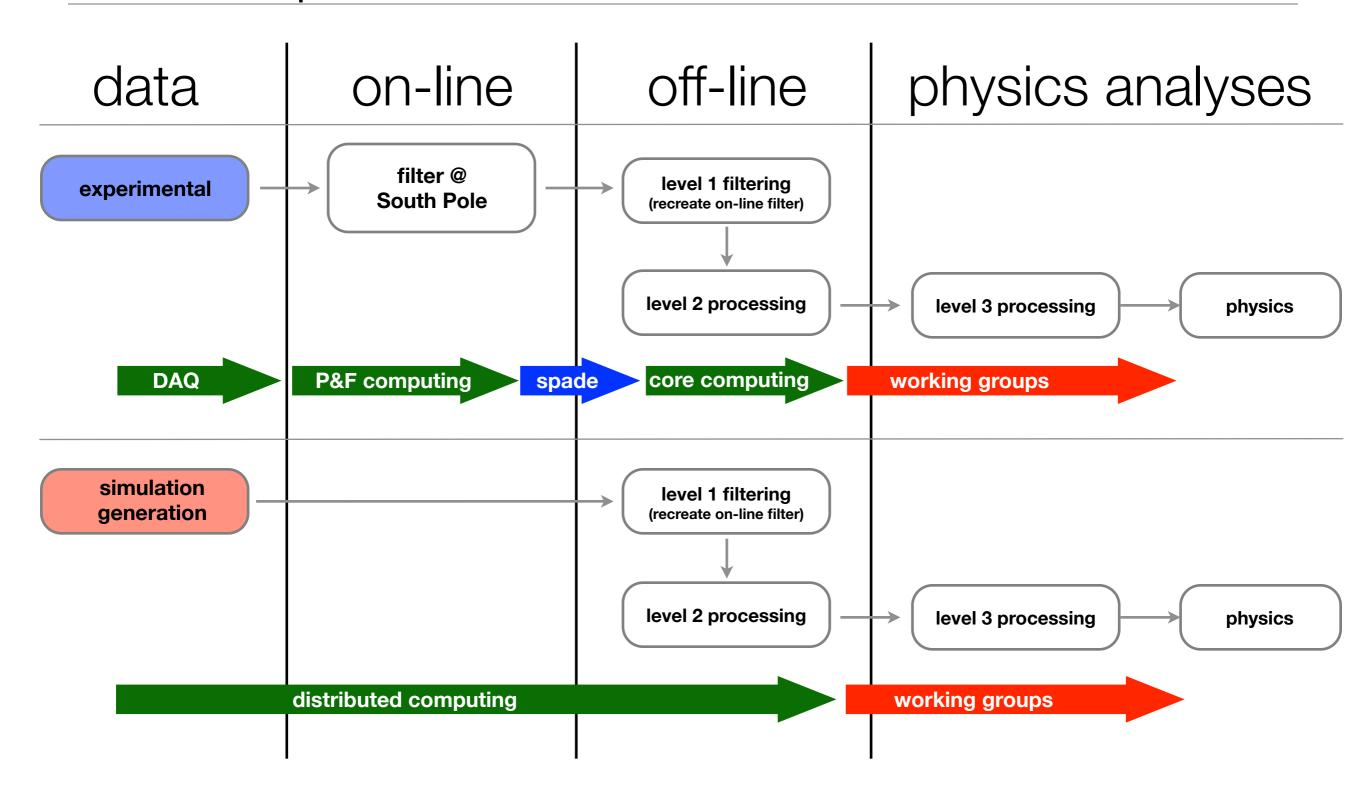
Module-level parallelism

- One module per thread/process. Requires some work in organizing break up for load balancing.
- Assigns modules (or group of modules) to different threads/processes
- Load balance could be improved by using thread pools. But this requires being able to move modules from one thread to another.

Intra-module parallelism

- Requires direct changes to <u>each module</u> that utilizes non-negligible CPU
- Otherwise, performance would drop if threads are waiting idle for work.

flow of experimental and simulation data

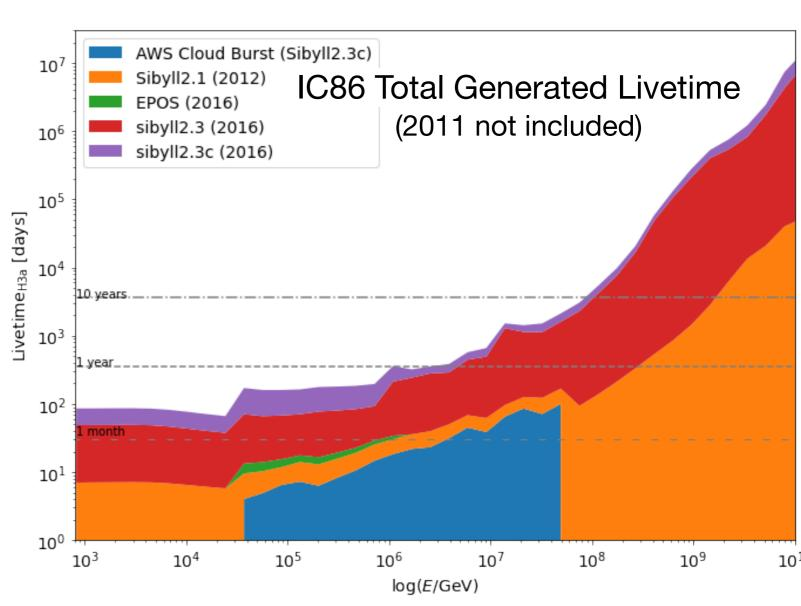


CORSIKA Livetime

- A number of older datasets have been replaced as a result of previously reported issues.
- 2012 datasets are currently being reprocessed with pass2
- 2011 datasets will also be reprocessed with pass2.
 - Much of this is L3 CSD.
- Datasets are distributed on different sites (DESY, CEPH, etc.)
- Starting L3 processing (output to I3 data warehouse)
- New MuonGun prod. starting

Oversampling in CORSIKA

- Can accumulate statistics much faster.
- But events are not statistically independent



Upgrade Task List

IceCube Upgrade simulation, reconstruction and physics task list.

Contents [hide]

- 1 Simulation
 - 1.1 Detector simulation
 - 1.2 Calibration device simulation
- 2 Data processing
- 3 Reconstruction
- 4 Physics

Simulation

Detector simulation

Maintainer: Tom Stuttard

Category	Task name	Task description	Status	Task owner(s)
mDOM	GEANT4 model	Detailed GEANT4 model of OM, including geometry, materials (including glass, gel). Supports photon or decay simulations.	Preliminary model in place.	Alexander Kappes, Nahee Park?
mDOM	GEANT4 decays	Implement radioactive decays in OM glass (based on lab measurements) in GEANT4 models.	Preliminary model in place	Martin Unland
mDOM	Production sim model	Derive OM photon acceptance curves (or some other model) at PMT, vs wavelength, incidence position, incidence angle). Parameterised from GEANT4 models & lab tests. Not required if directly use GEANT4 model in production simulations.	Preliminary geometric angular acceptance model + wavelength dependence implemented. Out-of-date (not derived from latest GEANT4 models).	TBC
mDOM	PMT model	Model response of PMT to incident photons. Aim to have a single model (based on existing PMTResponseSimulator) that supports all PMTs, steered using datasheet values and lab measurements.	PMTResponseSimulator updated to support IceCube, DEgg and mDOM PMTs (in combo trunk).	Matti Jannson
mDOM	SPE template	Distribution of charge observed for a single photoelectron. Expected that IceCube SPE template code can be re-used, tuned to lab measurements.	Not started	ТВС

Upgrade Task List (continued)

mDOM	Noise model (parameterised)	Tune vuvuzela parameters to match lab measurements and GEANT4 simulations. Derive new dt parameterisation to account for correlated noise between different PMTs on multi-PMT OMs.	Parameterisation tuned to GEANT4 model, but does NOT include correlations between PMTs. Currently choosing pregenerated noise model as baseline.	Martin Unland, Michael Larson
mDOM	Noise model (pre- generated)	Produce files containing noise hits using GEANT4 model with radioactive decays	Done	Martin Unland
mDOM	mDOM readout sim / reco	Simulate readout electronics. Signal shaping -> slow (100 MSPS) ADC sampling -> discriminator -> leading/trailing edge timestamp using fast (1 GSPS) sampler -> simple vs complex waveform selection -> onboard charge extraction (simple waveform only) -> data packet formation & transmission	Preliminary work started, but requires ~final readout design before simulation/reconstruction work can be finalized (decision on readout expected summer 2020). Code is here 丞.	Leander Fischer
DEgg	GEANT4 model	See entry for mDOM.	Preliminary model in place.	Ken'ichi, Lu Lu
DEgg	GEANT4 decays	See entry for mDOM.	Not started	Ken-ichi
DEgg	Production sim model	See entry for mDOM.	Very simple placeholder (two IceCube OMs).	ТВС
DEgg	PMT model	See entry for mDOM.	Initial discussions between experts started	Wing Ma?
DEgg	SPE template	See entry for mDOM.	Not started	TBC
DEgg	Noise model (parameterised)	See entry for mDOM.	Parameterisation tuned to GEANT4 model, but does NOT include correlations between PMTs. Prioritising pregenerated noise model as baseline.	ТВС
DEgg	Noise model (pre- generated)	See entry for mDOM.	Not started	Ken'ichi
DEgg	DEgg readout sim	Simulate readout electronics. Signal shaping -> ADC sampling (250 MSPS) -> TDC firmware triggering/discriminating -> simple vs complex waveform selection -> onboard charge extraction (simple waveform only) -> data packet formation & transmission	Not started	Ryo?
Triggering	DAQ/Trigger sim	Simulate data aggregation from all OMs at the surface (include IC86 OMs) and triggering. Include handling the fact that there is no hardware HLC in the Upgrade OMs.	TBC	Alex Olivas
		A .		

Upgrade Task List (continued)

	(1	1	
Framework	Correlated noise in vuvuzela	Add functionality to handle correlated noise between neighbouring PMTs/OMs (e.g. from a single decay).	Complete (although do not yet have parameterisations that utilise this functionality)	Michael Larson
Framework	Pre-generated noise in vuvuzela	Generate noise in vuvuzela by sampling from pre-generated noise files (produced from GEANT4 simulations).	Complete	Michael Larson
Framework	GEANT4 models in production sim	Implement use of GEANT4 OM models directly in production simulation. Likely by propagating photons (CLSim/ppc) to a bounding surface and storing, then separately running GEANT4. Result would be photoelectrons at photocathode surface, which would then be passed to the PMT simulator.	Not started	Nahee Park? Lu Lu?
Framework	OM geometry in CLSim/ppc	Update CLSim/ppc to handle non-spherical and variable radius OM shapes	Not started. Note though that a CLSim branch developed by Sebastian Fiedlschuster for hole ice and cable simulations has gone some way down this path, but is not synchronised with combo trunk. Need to coordinate with Sebastian here.	TBC
Framework	Snowstorm	Implement Snowstorm for efficiency production of systematics sets	Not started	TBC
Framework	GENIE reader	Switch from the deprecated genie-icetray to the new GENIE reader software for neutrino signal production.	Not started	ТВС
Framework	simprod	Integrate the Upgrade MC submission scripts wih simprod.	Not started	TBC
Framework	Update MC production scripts	Update the MC production scripts in line with the latest development to the DeepCore (oscNext) scripts.	Not started	ТВС