PINGU Status and Plans

Tyce DeYoung Department of Physics and Astronomy Michigan State University

IceCube Science Advisory Committee Madison, Wisconsin October 19, 2015

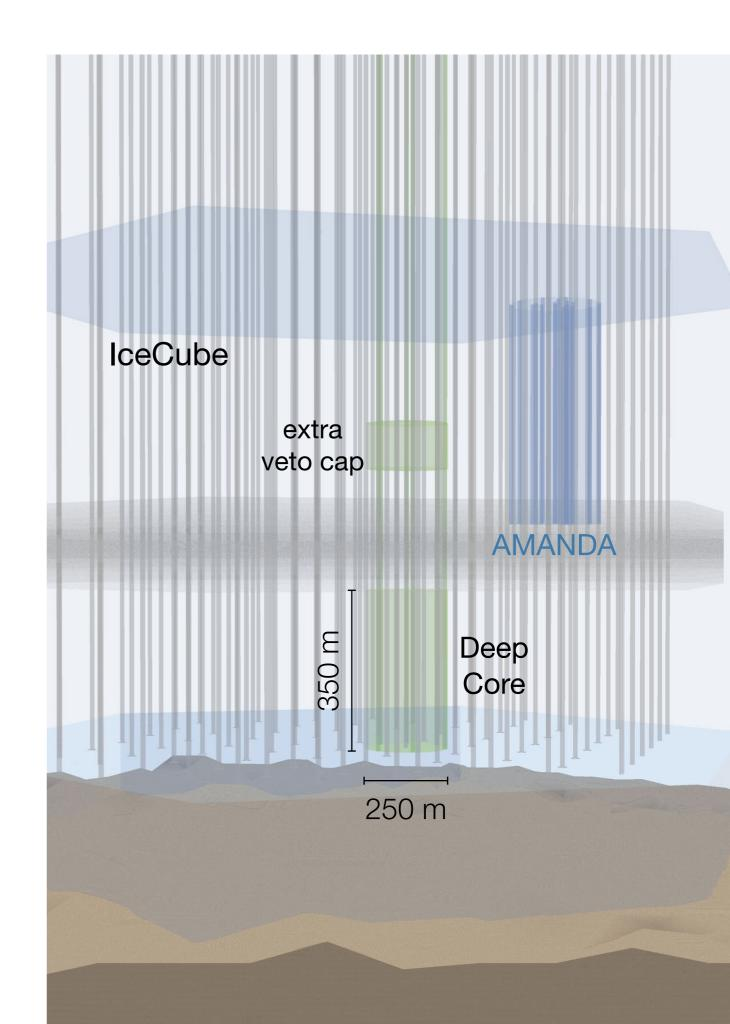




PRECISION ICECUBE NEXT GENERATION UPGRADE

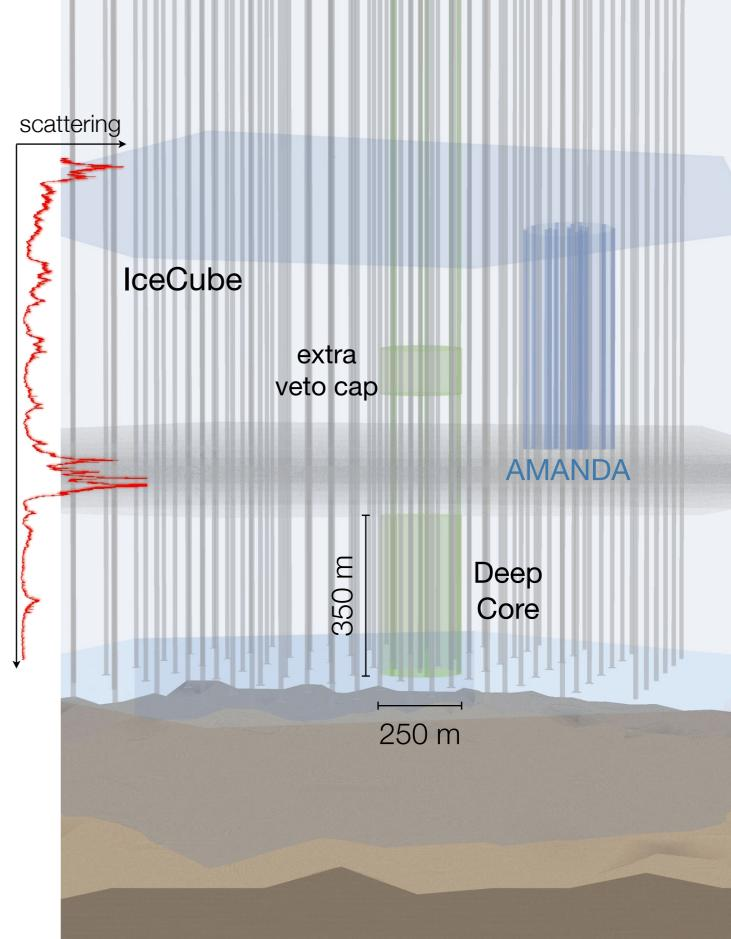
IceCube DeepCore

- A more densely instrumented region at the bottom center of IceCube
 - Eight additional strings, superbialkali PMTs
 - String spacing ~70 m, DOM spacing 7 m: ~5x higher photon collection efficiency than IceCube



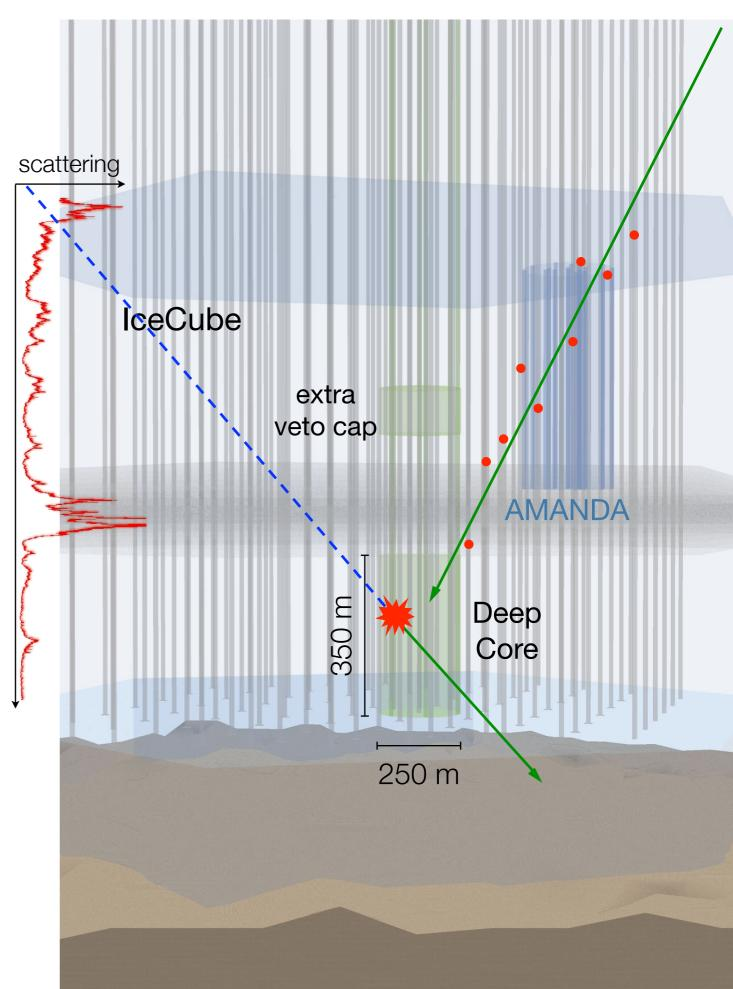
IceCube DeepCore

- A more densely instrumented region at the bottom center of IceCube
 - Eight additional strings, superbialkali PMTs
 - String spacing ~70 m, DOM spacing 7 m: ~5x higher photon collection efficiency than IceCube
- In the clearest ice, below 2100 m
 - $\lambda_{atten} \approx 45-50$ m, very low levels of radioactive impurities



IceCube DeepCore

- A more densely instrumented region at the bottom center of IceCube
 - Eight additional strings, superbialkali PMTs
 - String spacing ~70 m, DOM spacing 7 m: ~5x higher photon collection efficiency than IceCube
- In the clearest ice, below 2100 m
 - $\lambda_{atten} \approx 45-50$ m, very low levels of radioactive impurities
- IceCube provides an active veto against cosmic ray muons



DeepCore Physics Results

Measurement of atmospheric neutrino oscillations

- First IceCube observation: Phys Rev. Lett. 111, 081801 (2013)
- Improved analysis with reduced energy threshold and two-dimensional data fit greatly improves precision: *Phys. Rev.* D91, 072004 (2015)

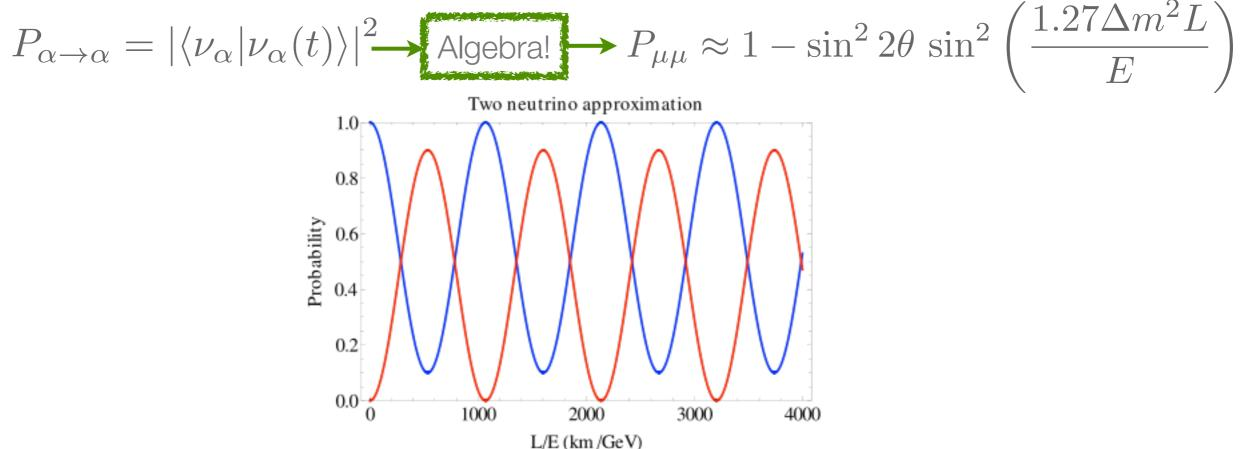
• Dark matter searches

- Solar WIMP annihilation: *Phys. Rev. Lett.* 110, 131302 (2013) preliminary update at ICRC
- Dwarf galaxies: *Phys. Rev.* D88, 122001 (2013)
- Galactic Halo: *Eur. Phys. J.* C75, 20 (2015)
- Measurement of atmospheric electron neutrino spectrum
 - First measurement above 50 GeV: Phys. Rev. Lett. 110, 151105 (2013)
- Direct searches for exotic particles
 - E.g. monopoles: *Eur. Phys. J.* C74, 2938 (2014)



Neutrino Flavor Oscillations

- Neutrinos are produced in flavor eigenstates, but propagation through space depends on the Hamiltonian and thus the mass
 - The three mass components of each flavor eigenstate propagate at different speeds, leading to interference between the flavor components of each mass eigenstate
 - Can calculate the survival probability of each flavor:



Three-Flavor Mixing

- Pontecorvo-Maki-Nakagawa-Sakata matrix describes mixing between neutrino flavor eigenstates and mass eigenstates
 - Analogous to CKM matrix for quarks, but off-diagonal element are large

Three-Flavor Mixing

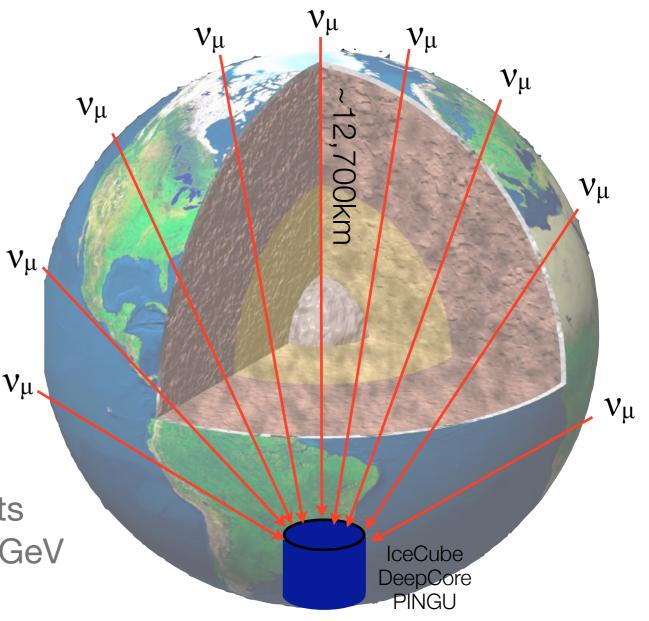
- Pontecorvo-Maki-Nakagawa-Sakata matrix describes mixing between neutrino flavor eigenstates and mass eigenstates
 - Analogous to CKM matrix for quarks, but off-diagonal element are large

$$U_{\text{PMNS}} = \begin{pmatrix} 1 & 0 & 0 \\ 0 & c_{23} & s_{23} \\ 0 & -s_{23} & c_{23} \end{pmatrix} \begin{pmatrix} c_{13} & 0 & \overbrace{s_{13}e^{-i0}} \\ 0 & 1 & 0 \\ -s_{13}e^{i0} & 0 & c_{13} \end{pmatrix} \begin{pmatrix} c_{12} & s_{12} & 0 \\ -s_{12} & c_{12} & 0 \\ 0 & 0 & 1 \end{pmatrix}$$
$$= \left(\left(\bigcup_{i=1}^{i} \bigoplus_{i=1}^{i} \bigoplus_{i$$



Oscillation Physics with Atmospheric Neutrinos

- Neutrinos observed over a wide range of energies and baselines
 - Oscillations produce distinctive pattern in energy-angle space
 - Approach: control systematics using events in "side band" regions – trade statistics for constraints on systematics
- Neutrinos oscillating over one Earth diameter have a v_μ survival minimum at ~25 GeV
 - Hierarchy-dependent matter effects on v or \bar{v} (MSW etc.) below 10-20 GeV





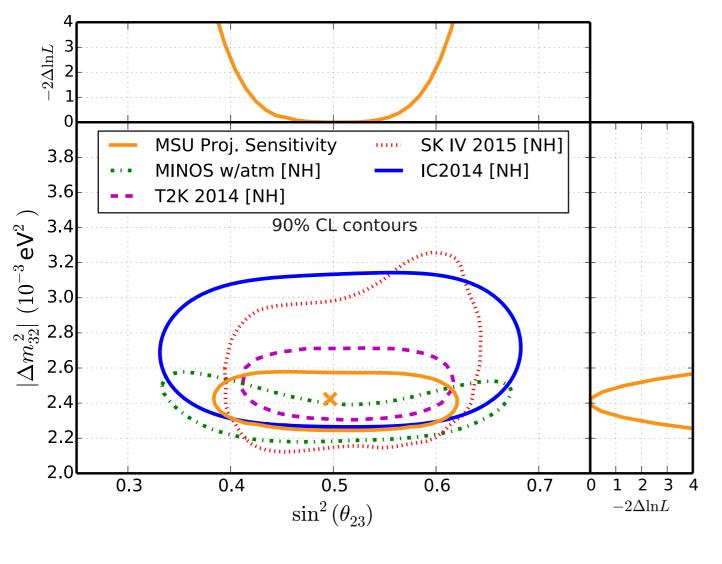
Current IceCube Oscillation Results

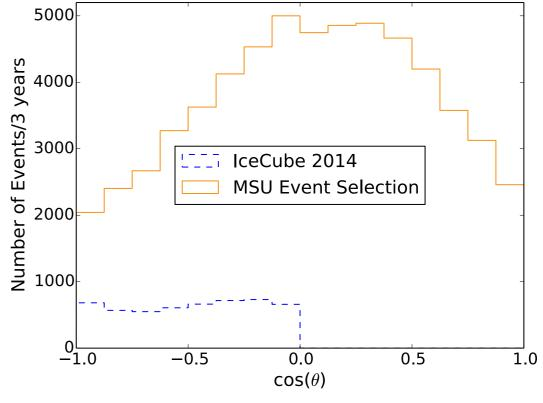
Phys. Rev. D91, 072004 (2015) Data projected onto 800 Expectation: best fit reconstructed (L/ E_v) Expectation: no osc. 600 here for illustration Data Events 400 • Real analysis is done in 2D to maximize 200 separation between systematics and oscillations 1.4 Ratio to no osc. Shaded range 1.2 shows systematic 1.0 uncertainties allowed 0.8 by IceCube data 0.6 0.4⊾ 10¹ 10^{2} 10^{3} $L_{\rm reco}/E_{\rm reco}~({\rm km/GeV})$

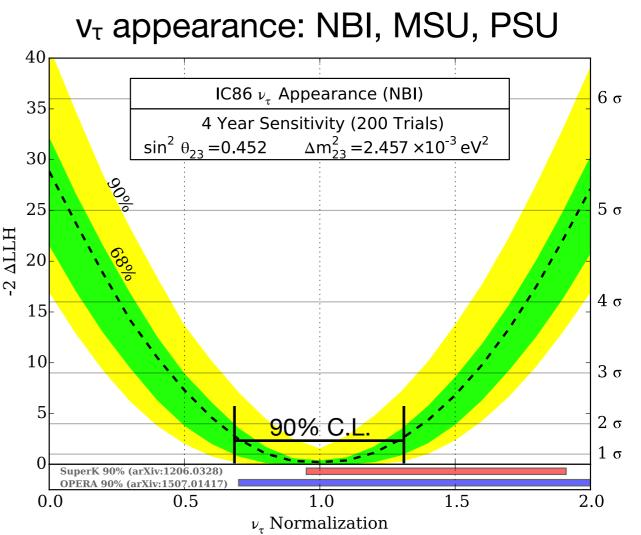
Coming Attractions

Two semi-independent v_{μ} disappearance analyses: MSU and DESY follow-up

• Higher event rates, allowing better constraints on systematics

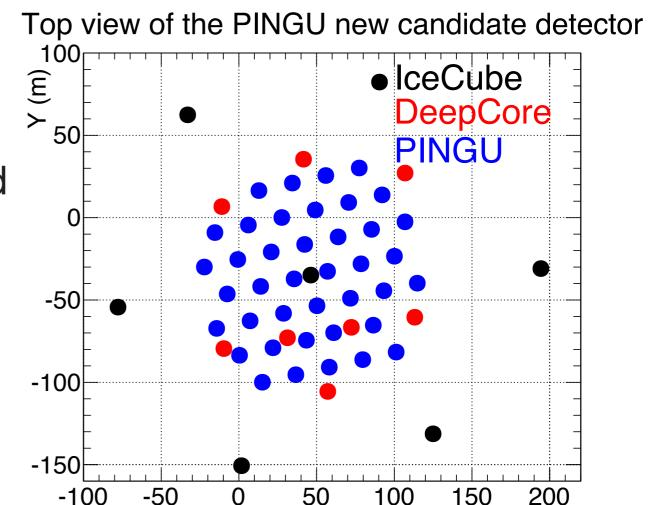






PINGU

- 40 additional strings embedded in DeepCore with 22 m spacing, 96 DOMs spaced vertically at 3 m
 - ~25x higher photocathode density than DeepCore
 - Additional calibration devices to better control detector systematics (not included in projections)
- Achieve few GeV energy threshold with 6 MTon fiducial volume
- Closely follow IceCube design to minimize costs, risks, timeline



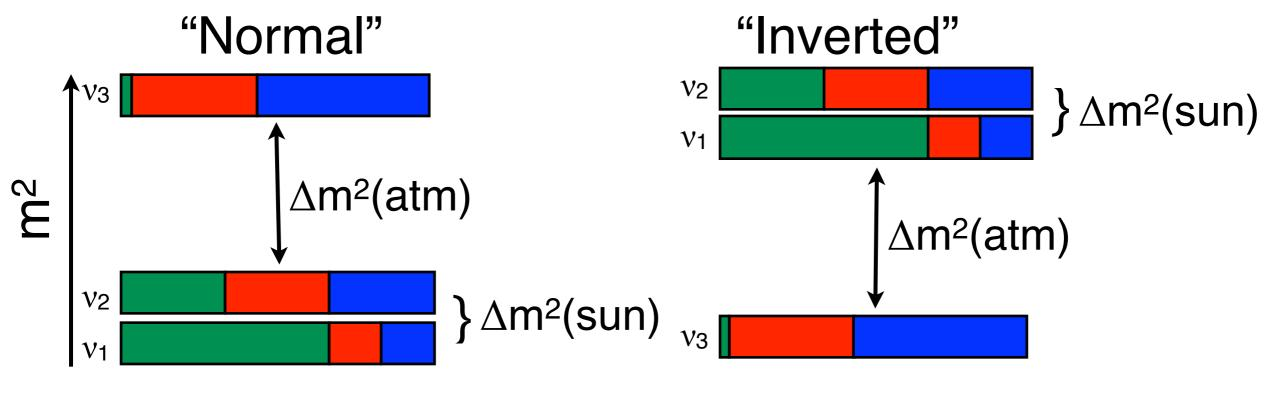


PRECISION ICECUBE NEXT GENERATION UPGRADE

X (m)

Neutrino Mass Ordering

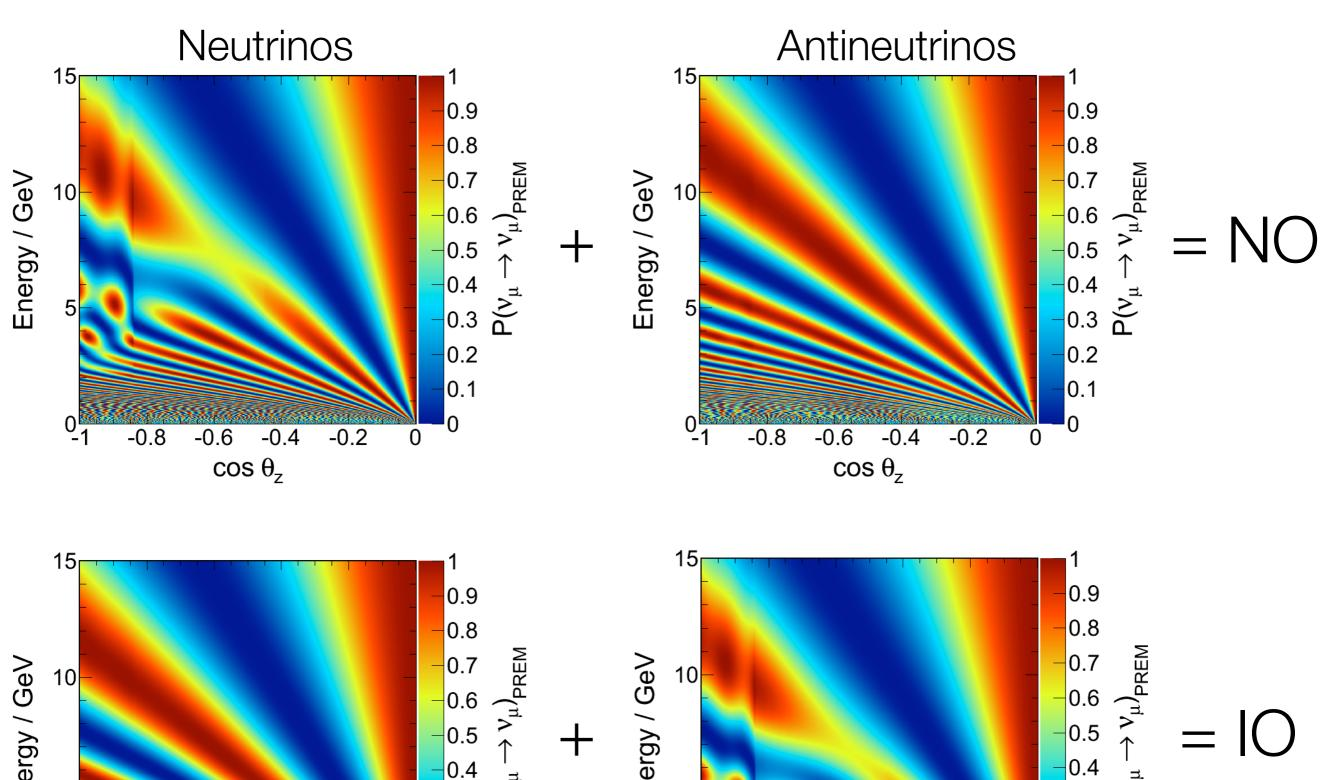
• One of the few remaining unmeasured fundamental parameters in particle physics – significant impact on theories of neutrino mass

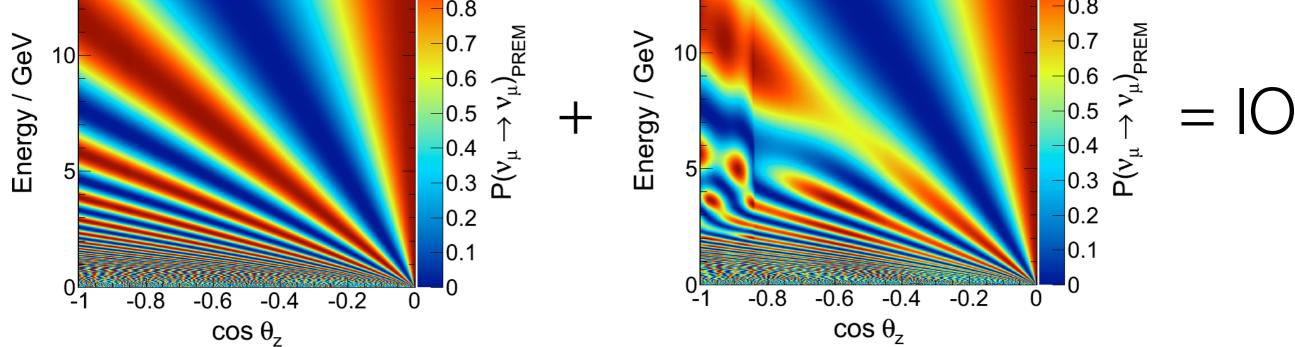


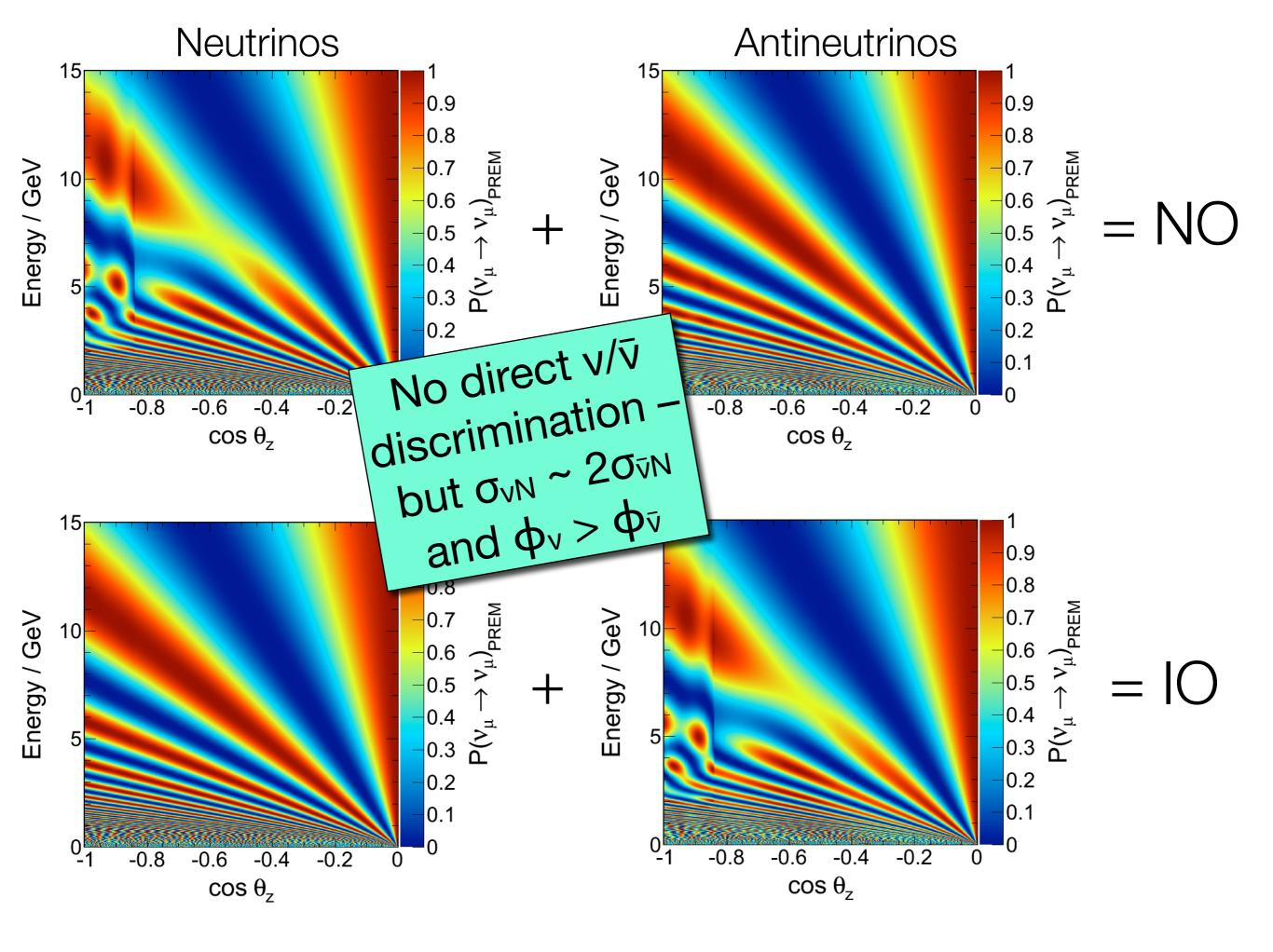
ν_e ν_μ ν_τ

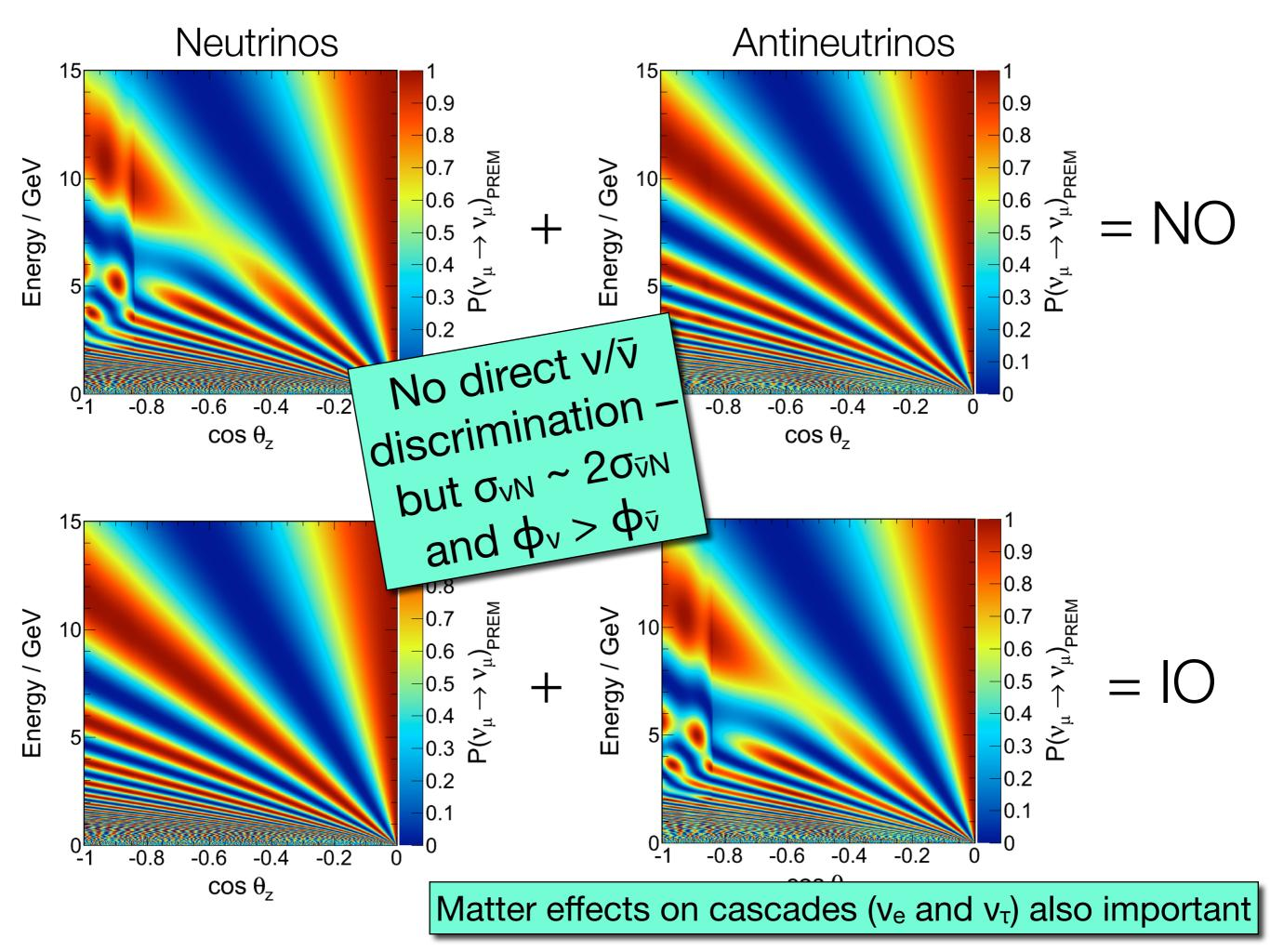
PINGU can distinguish the ordering by observing matter effects on oscillations at ~5-15 GeV





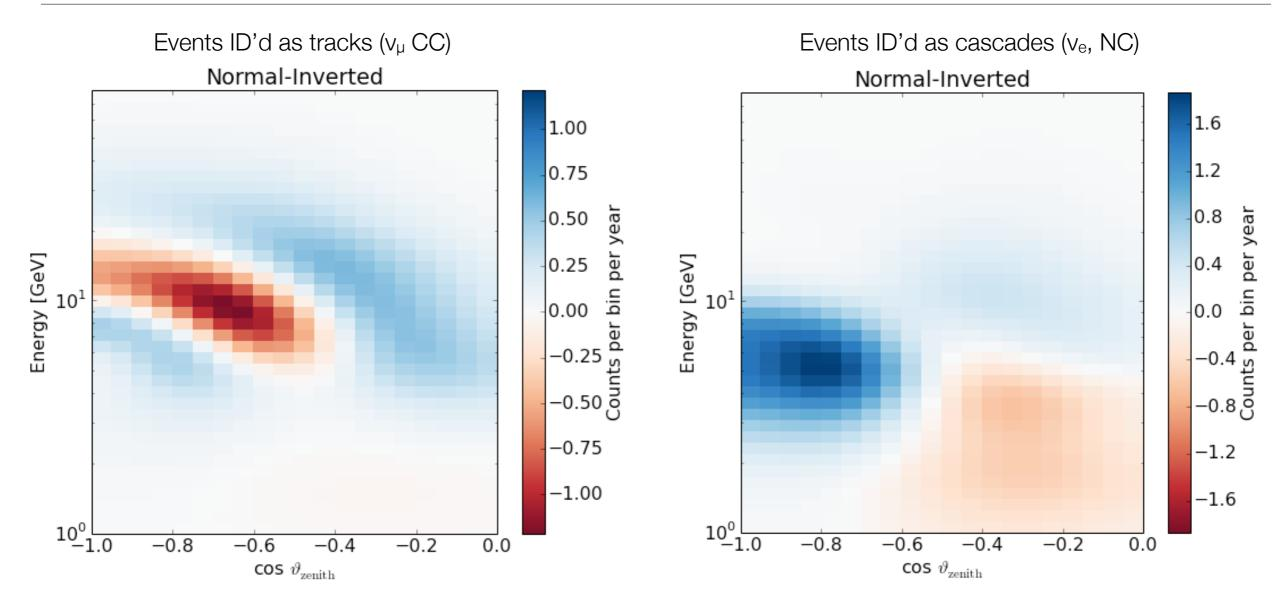






Hierarchy Signature: Observables

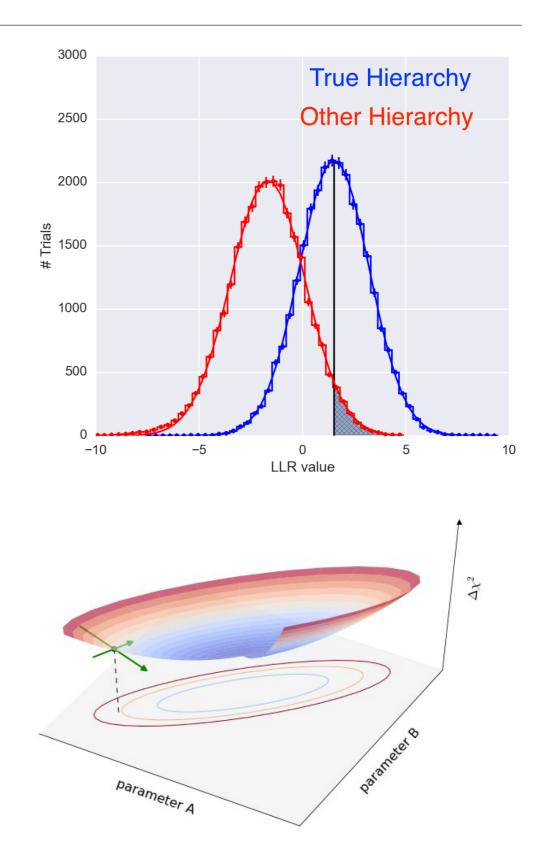
A



- Event rates, detector resolutions and efficiencies parametrized from full detector Monte Carlo to eliminate statistical fluctuations
- Expect ~50k ($v_{\mu}+\bar{v}_{\mu}$) and ~40k ($v_{e}+\bar{v}_{e}$) per year largest sample ever in this energy range

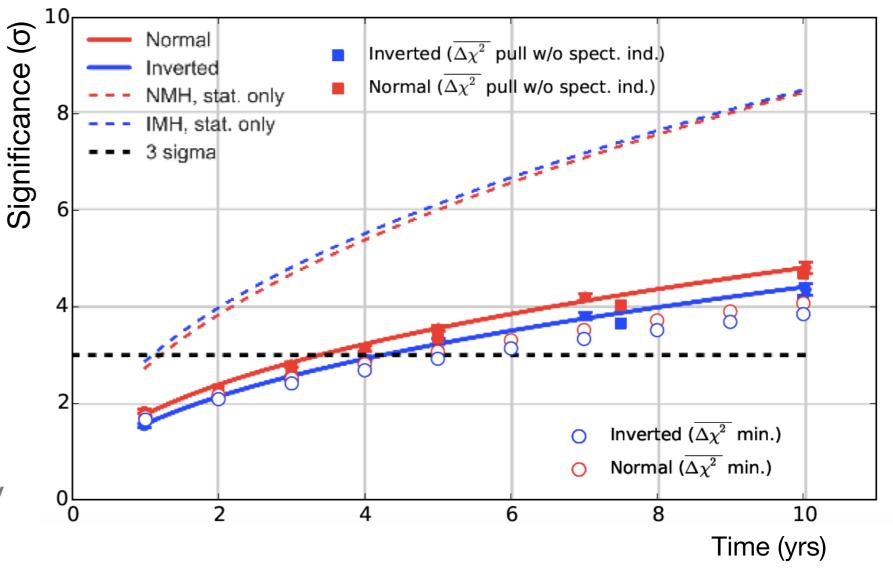
Statistical Methods

- Two independent methods of calculating expected significance
- Log-likelihood ratio method
 - Large ensemble of pseudo-data sets, best-fit physics and nuisance parameters determined numerically
 - Build up distribution of test statistic and integrate tail for expected significance
- Penalized $\Delta \chi^2$ method
 - Asimov data sets rather than ensembles
 - Linear error propagation for linear parameters, minimize over nonlinear ones
 - Fast: semi-analytic minimization of $\Delta \chi^2$, no need to generate ensembles of pseudo-data



Significance vs. Time

- Expect 3σ measurement of the mass ordering in 3.5-4 years
 - Using nu-fit* 2014 global fit values for parameters – nearly worst case
- Systematics are constrained by same data set in global fit
 - Small differences between Δχ² and LLR methods, may be breakdown of Asimov assumption



*M.C. Gonzalez-Garcia et al. JHEP 11, 052 (2014)

Effects of Systematics

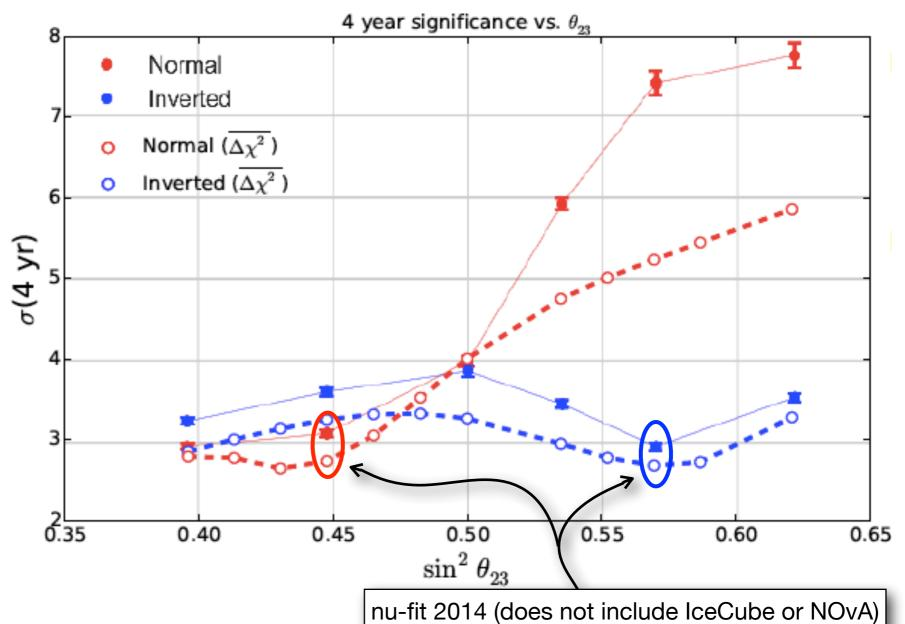
- Oscillation physics produces distinctive patterns – decouple from systematics
- Uncertainties in oscillation parameters (mainly θ_{23}) dominate systematics
 - No prior placed on θ_{23} or Δm^2_{atm} fit jointly with NMH
 - θ_{13} fit with prior, solar parameters and δ_{CP} (=0) held fixed
- Flux: v_e/v_μ ratio (3%), v/\bar{v} ratio (10%), spectral index (.05), detailed flux uncertainties from Barr et al. 2006*

Туре	4y σ (NO)	4y σ (IO)
none	5.4	5.5
flux only	4.3	4.6
det only	4.4	4.6
osc only	3.4	2.9
All	3.1	2.9

 Detector: rate = eff. mass × flux norm. (free), energy scale (10%), detailed cross-section systematics from GENIE*
 *only with Δχ² method

Impact of Atmospheric Mixing Angle

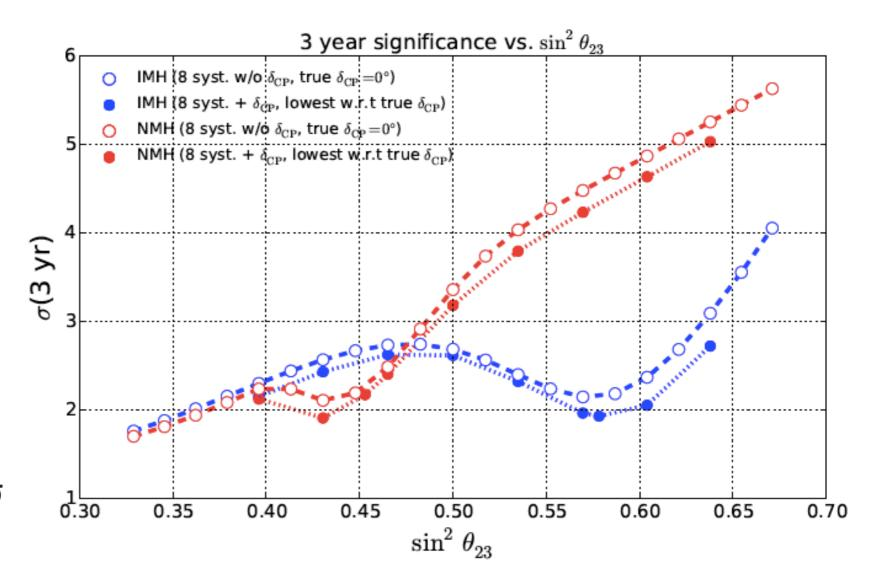
- Drift of global fit θ₂₃ toward maximal since PINGU Lol has increased both matter effects and degeneracies
 - Mass ordering measured at ≥3σ within ~4 years over full ±2σ range of global fit



 Statistical methods
 nu-fit 2014 (does n agree acceptably well over most
 of range – discrepancy at high significance under study

Impact of CP Violation

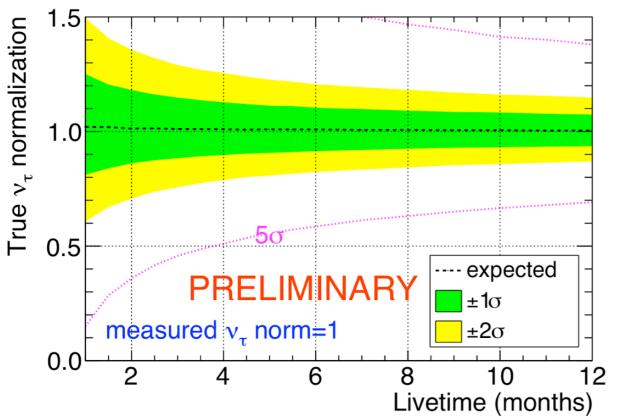
- Previously have fixed $\delta_{CP} = 0$
 - As θ₂₃ has drifted closer to maximal, potential impact increases
- Worst-case appears to reduce NMO 4-yr significance by ~0.2σ
 - Preliminary study including δ_{CP} as a nuisance parameter (Δχ² method only)

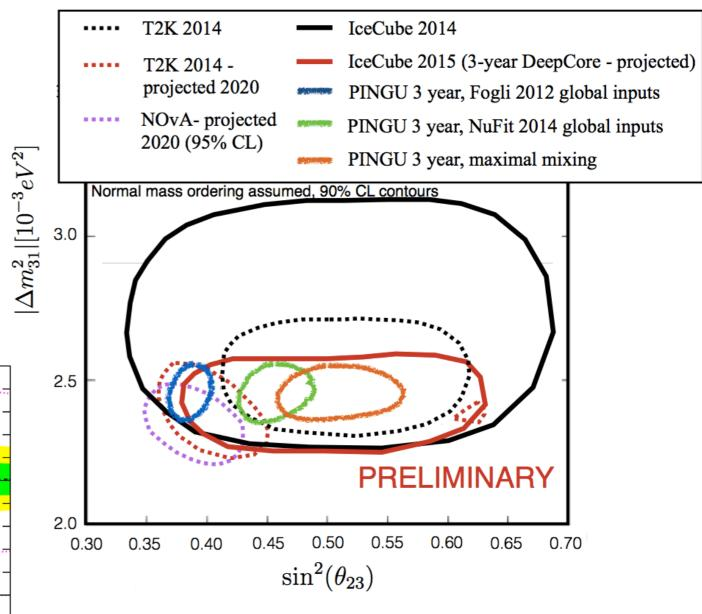




Other Oscillation Measurements with PINGU

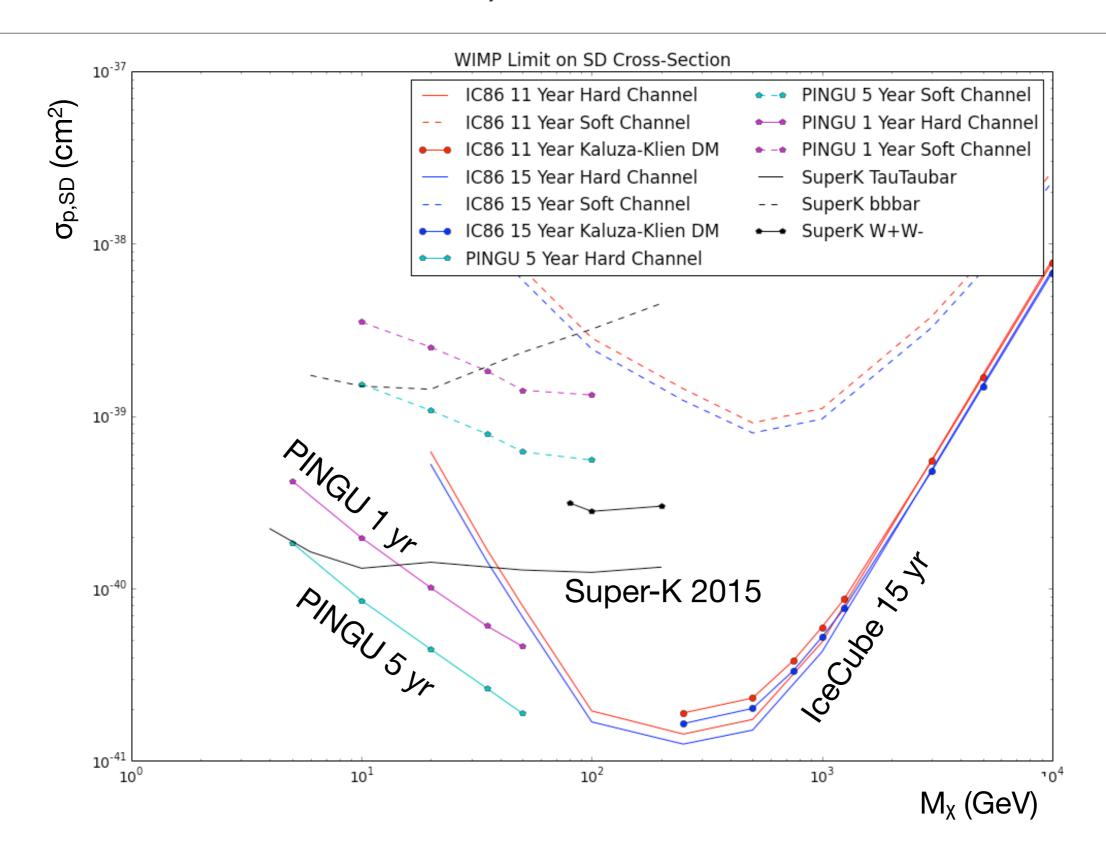
- Complementary to other measurements – interesting tests of standard oscillations
 - Higher energies, different systematics





Dark Matter Sensitivity with PINGU

A



PINGU (& Gen2) Calibration

	LED flashers	POCAM	Cameras	MTOMs	Compass	Inclinometer
Energy scale	\checkmark	\checkmark				
Bulk ice	\checkmark	\checkmark				
Hole ice	\checkmark	\checkmark	\checkmark			
DOM sensitivity	\checkmark	\checkmark		\checkmark		
Geometry	\checkmark		\checkmark		\checkmark	\checkmark
Timing	\checkmark					
Direction	\checkmark		\checkmark		\checkmark	\checkmark
Ice motion	\checkmark					\checkmark
Cable shadow			\checkmark			

Table 14: Summary of proposed PINGU calibration devices and their purposes.

- PINGU's close spacing will enable us to better constrain ice properties
- Also impacts high energy event reconstruction better ang. resolution



Community Interest

Considerable excitement regarding PINGU

- P5 viewed PINGU as promising and recommended further investigation
- Questions identified in the P5 process now answered, no major changes in performance expectations – revised version of LOI available soon
- Invited talks on PINGU at ~10 conferences this year
- People voting with their feet joining Gen2 for PINGU/particle physics
 - Canada: Alberta, Toronto,
 - UK: Manchester, Queen Mary, interest from Birmingham
 - Denmark: Copenhagen
 - South Korea: SKKU
 - Japan: U. of Tokyo
 - US: MIT, Columbia, Notre Dame



Cost Estimate

- Many items common to PINGU and other Gen2 elements
 - Drill, DOM and cable engineering, calibration devices, software, project management, etc.
- Anticipate non-US contributions will offset a large portion of costs
 - Considerable interest in current partner countries, e.g. Germany – multi-year funding cycles
 - Canadian proposal for \$12M highly ranked at final level, declined due to concerns re: NSF commitment

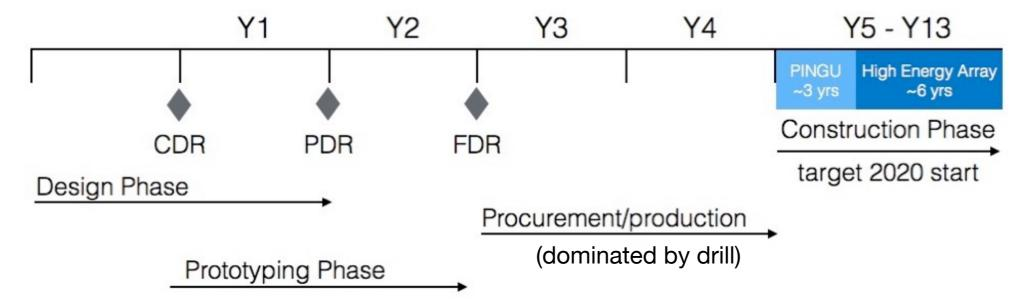
Cost for PINGU Component					
Hardware	\$48M				
Logistics	\$23M				
Contingency	\$16M				
Increase in TPC	\$88M				
Expected non-US contributions	-\$25M				
Total US Cost	\$63M				

(elements do not sum to total due to rounding)



Schedule and Risks

- Several neutrino oscillation projects proposed or underway
 - JUNO, ORCA (part of KM3NeT at proposal stage), DUNE
- Substantial complementarity with JUNO, but science case for PINGU will be less compelling in a few years
 - International partners looking for forward motion from NSF even R&D would send the right signal, probably open up non-US funding
 - Baseline schedule has two "lost" years before drill is ready at Pole can we accelerate this?



Conclusions

- The PINGU science case is compelling
 - Measurements at a range of higher energies/longer baselines, with high statistics
 - Opportunity to discover new physics is greatly enhanced by PINGU's complementarity with other experiments
- The neutrino mass ordering is a fundamental parameter, sensitivity estimates have been robust as refinements were made
 - Drift of θ_{23} toward maximal has increased degeneracies but effect on the NMO measurement has been small current values are ~worst
- Also provides other interesting measurements oscillation parameters, dark matter searches, etc.



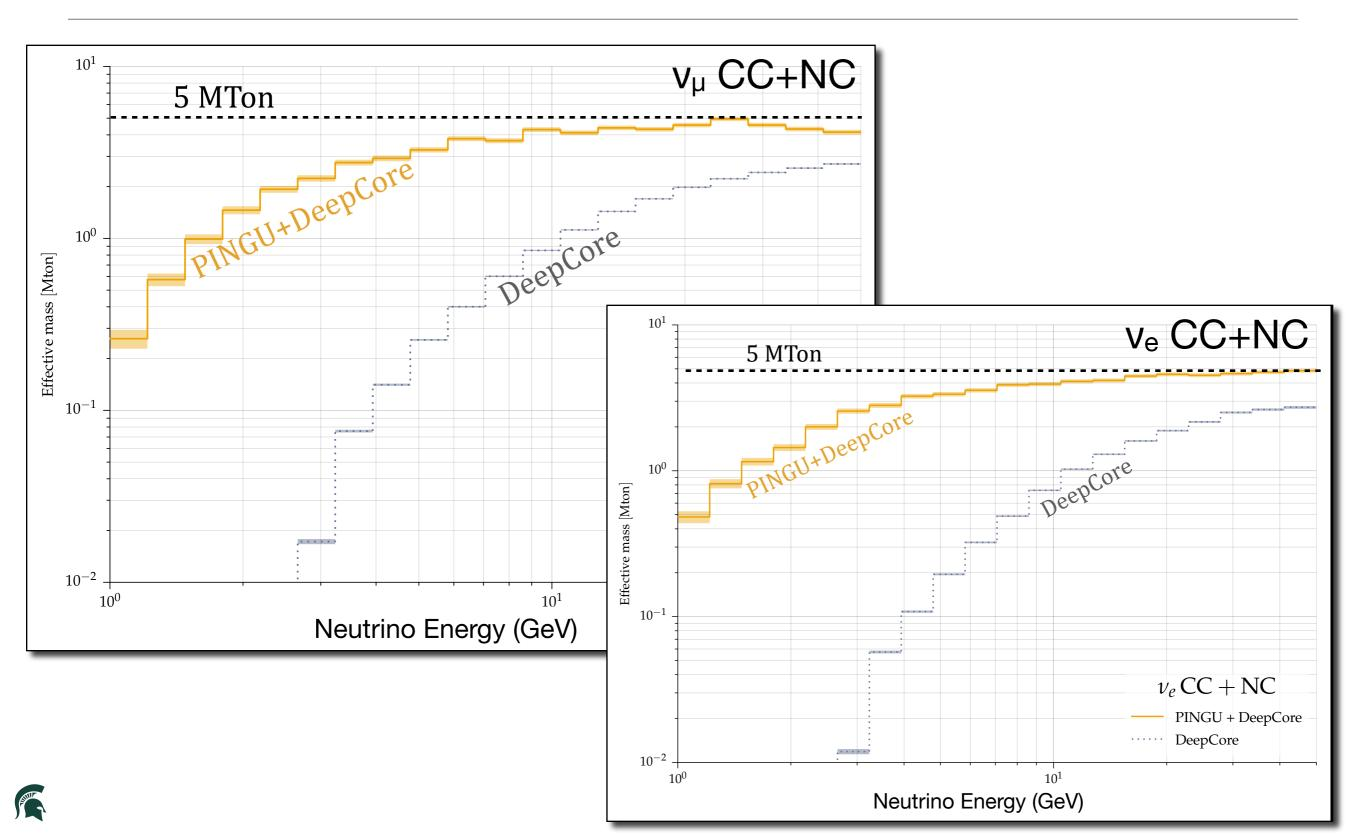
Backup Slides

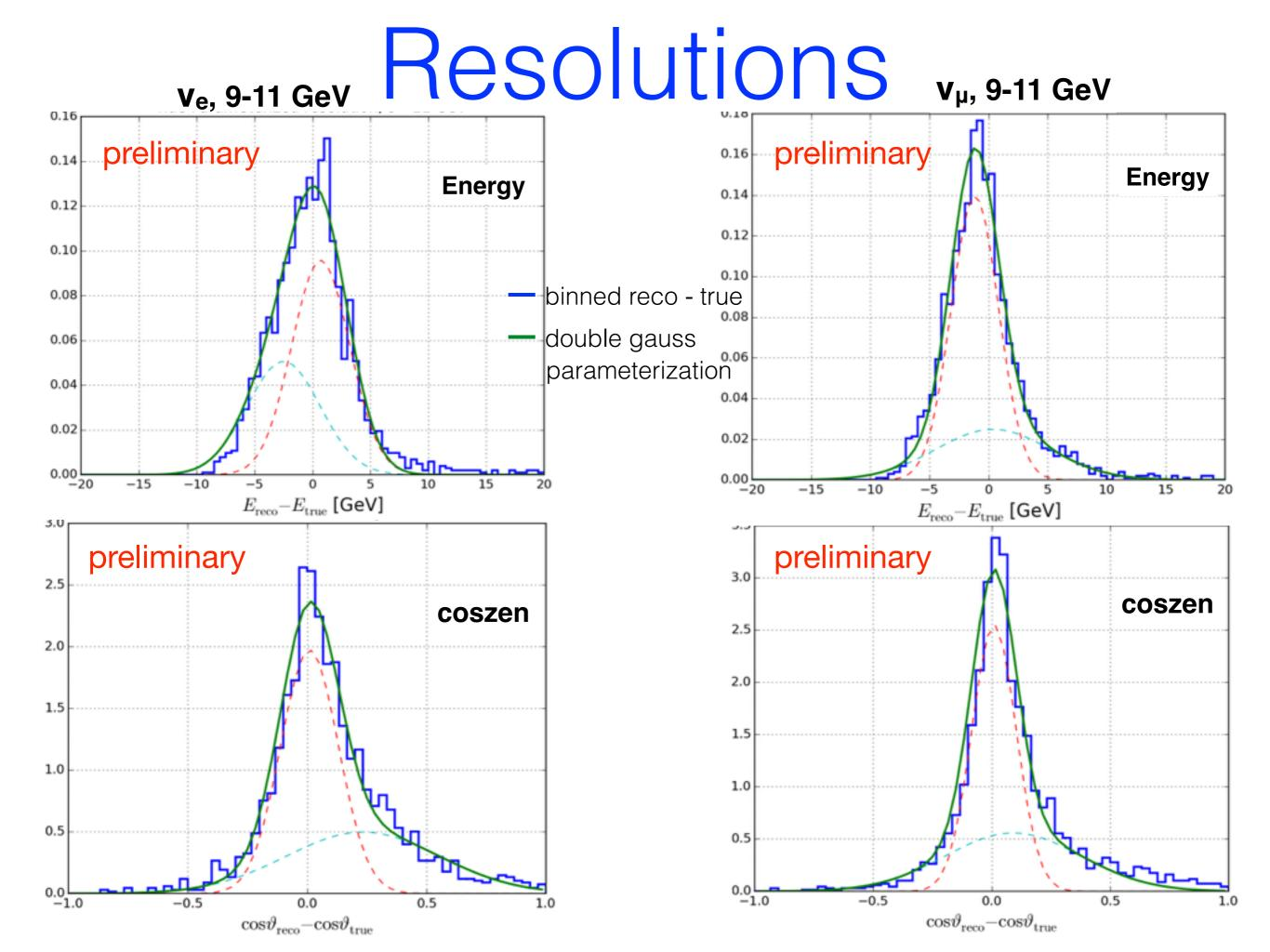
PINGU Effective Mass

- 7 Fiducial mass of VH CC approx. 6 MTon 6 • Event selection fully 5 Effective mass [Mt] above ~7 GeV NH NC 4 Baseline event PRELIMINARY 3 selection allows slightly higher atm. 2 µ rate than in $\nu_{\mu} CC$ DeepCore analyses 1 $\nu_{\mu} NC$ - real selection may 0 be ~10-20% less 10 20 30 0 40 50 efficient Neutrino energy [GeV]
- Similar effective mass for other neutrino flavors

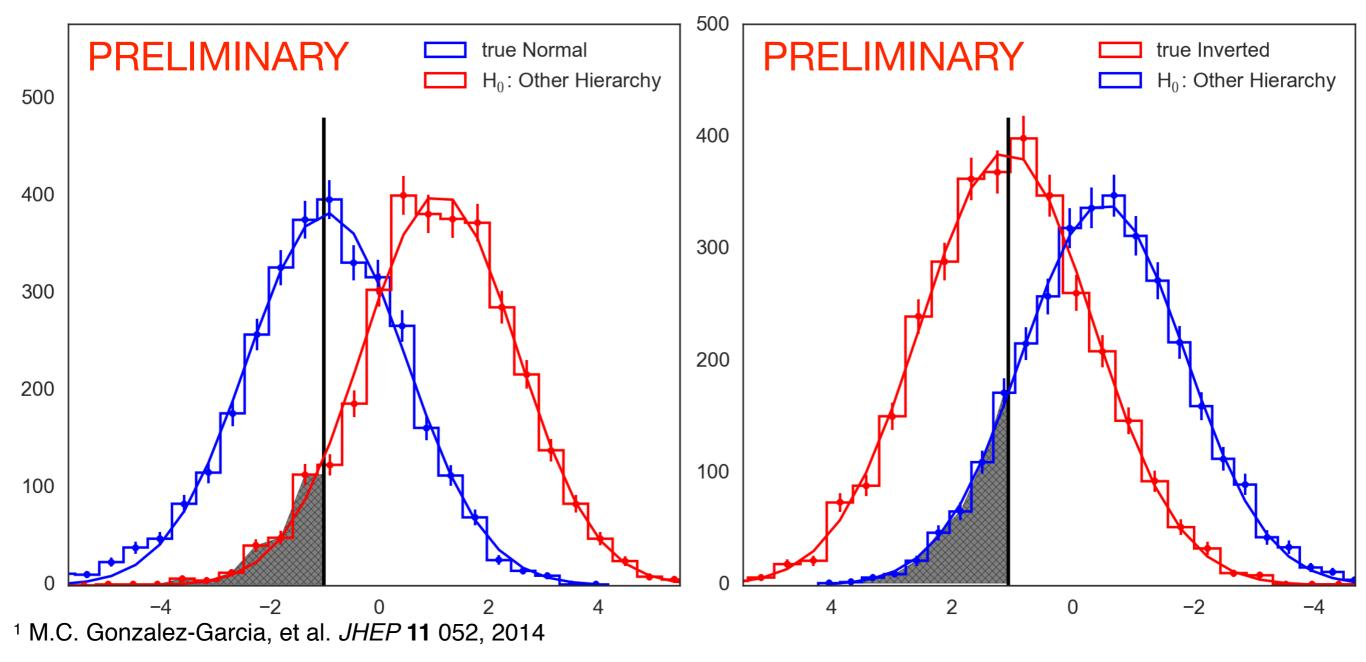


PINGU & DeepCore Meffs



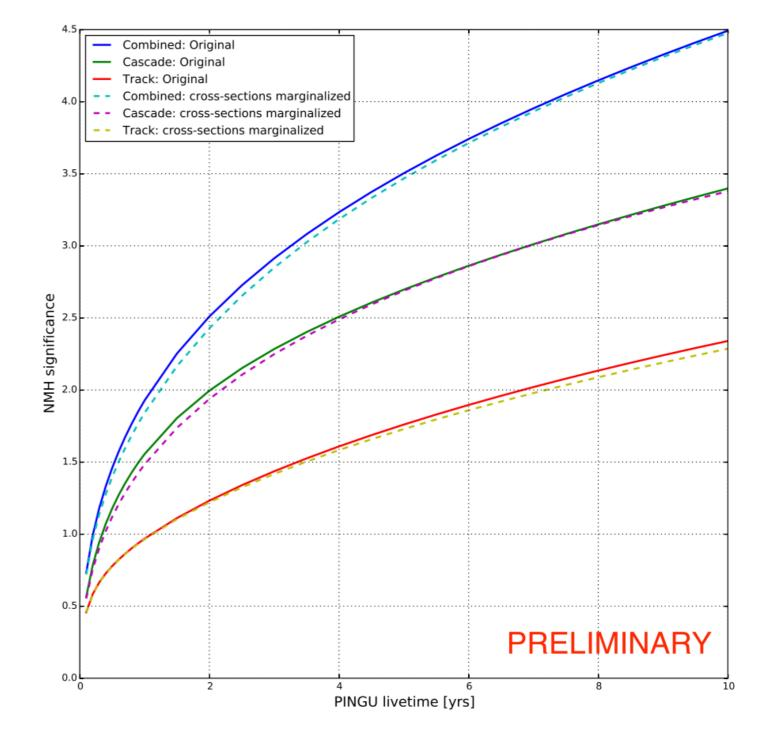


- example: LLR distributions for PINGU for True NH and True IH
 - 1 year significance: 1.83 (NH) and 1.55 (IH) for the NuFit¹ values of oscillation parameters



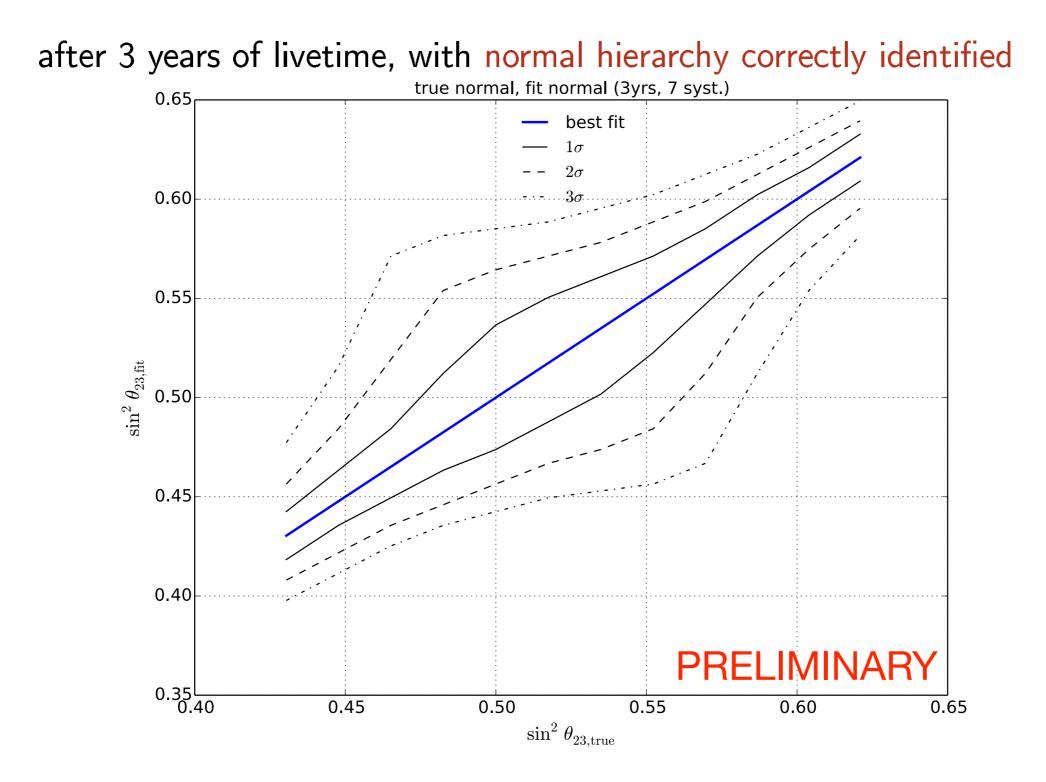
Neutrino-Nucleon Interaction Uncertainties

- Comparison of impact of GENIE uncertainties to original ad hoc treatment
- Net impact of full treatment is negligible – oscillation uncertainties dominate
 - Largest impacts from m_A in CCQE and resonance interactions, higher twist parameters in Bodek-Yang DIS model

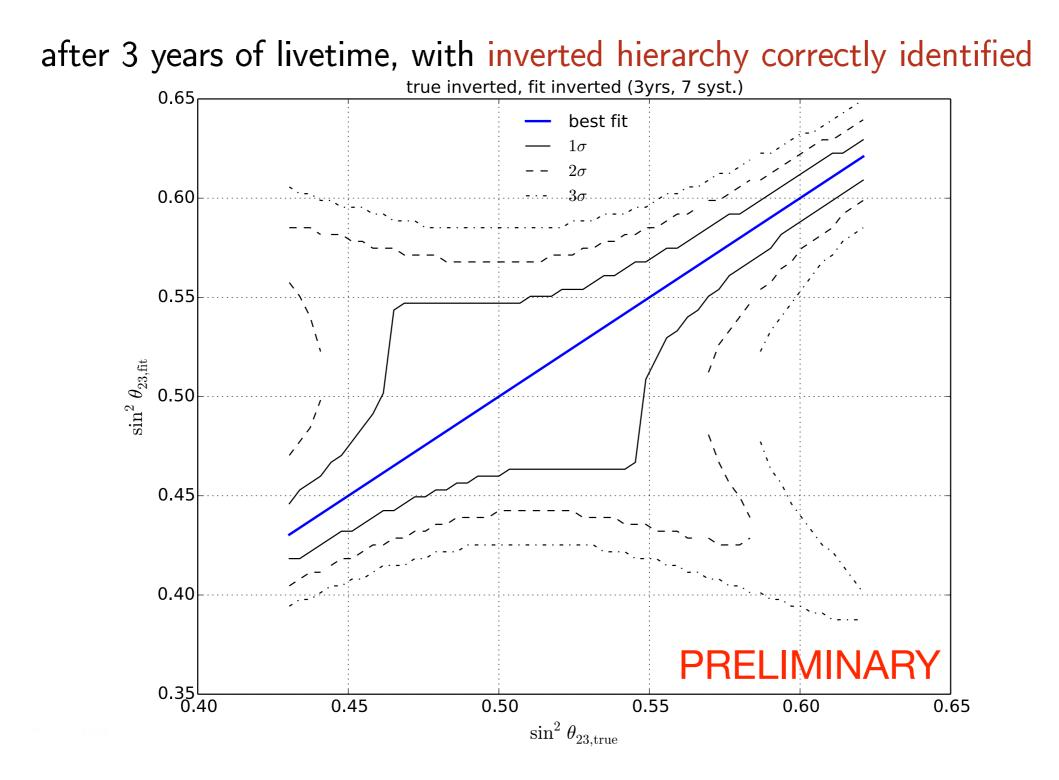




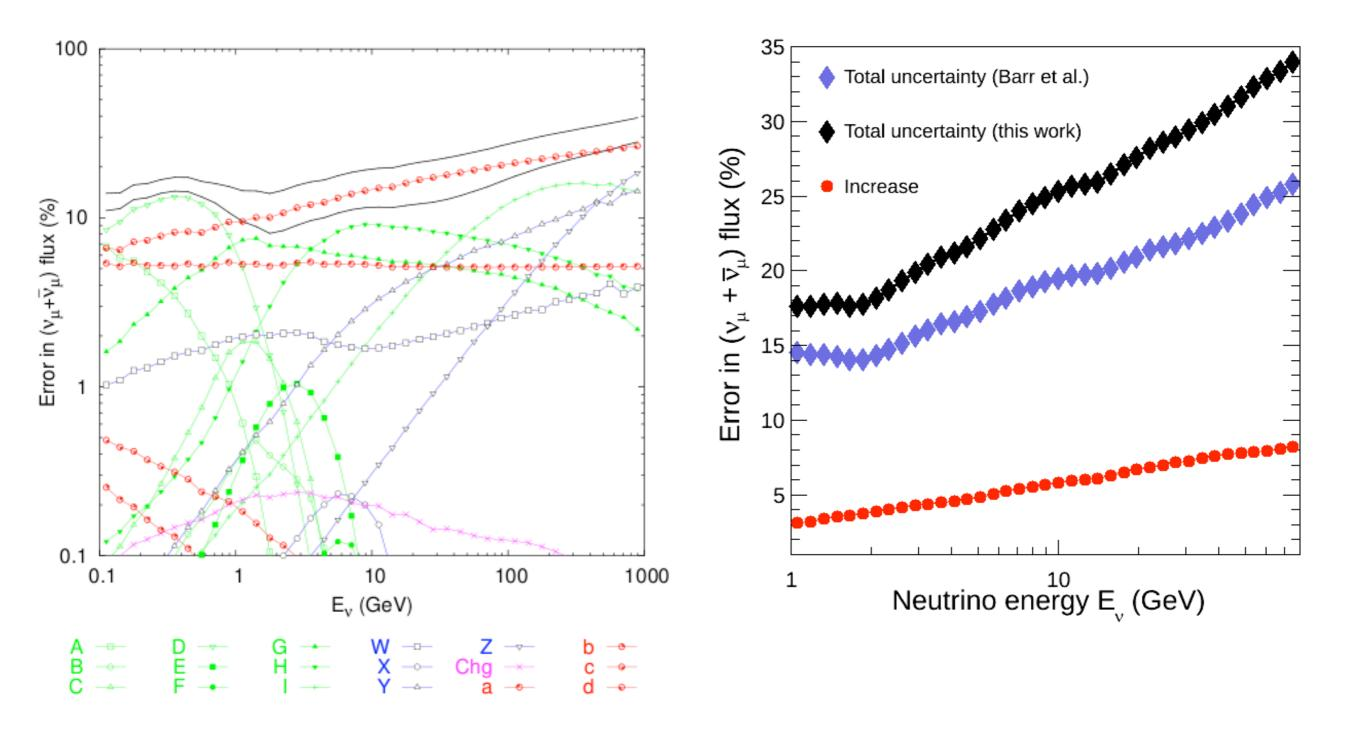
Oscillation Parameters with PINGU



Oscillation Parameters with PINGU

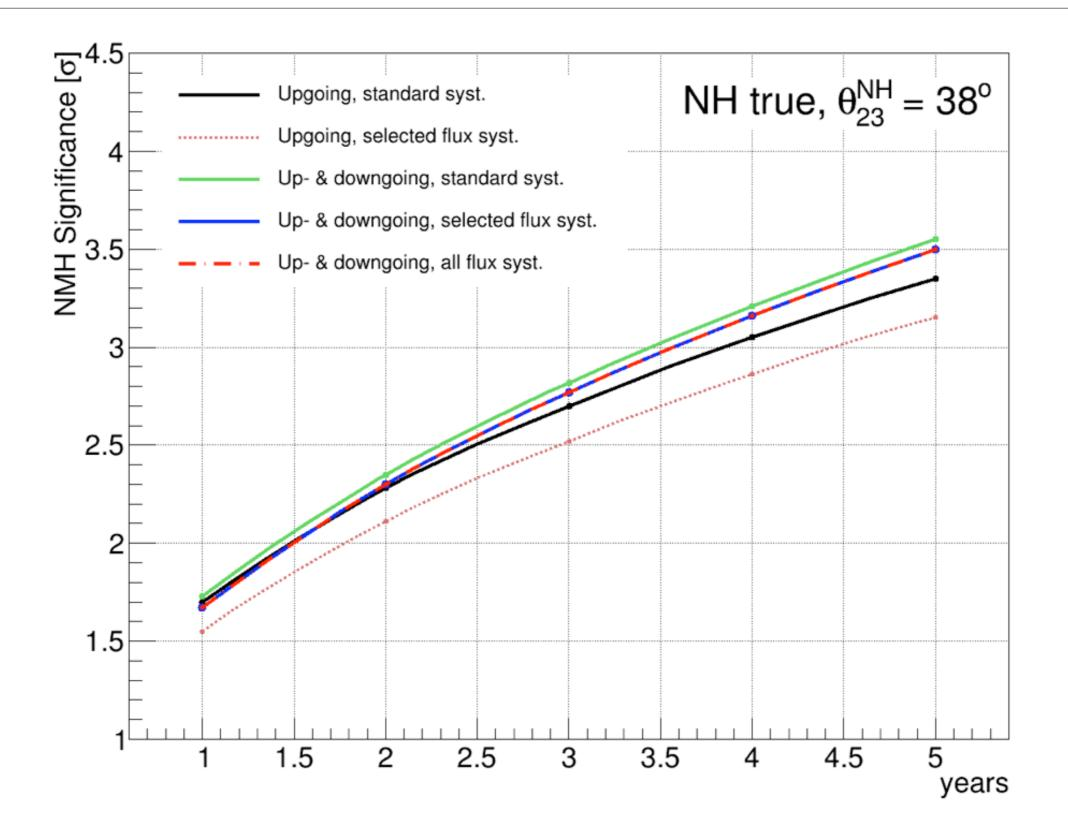


Atmospheric Flux Systematics



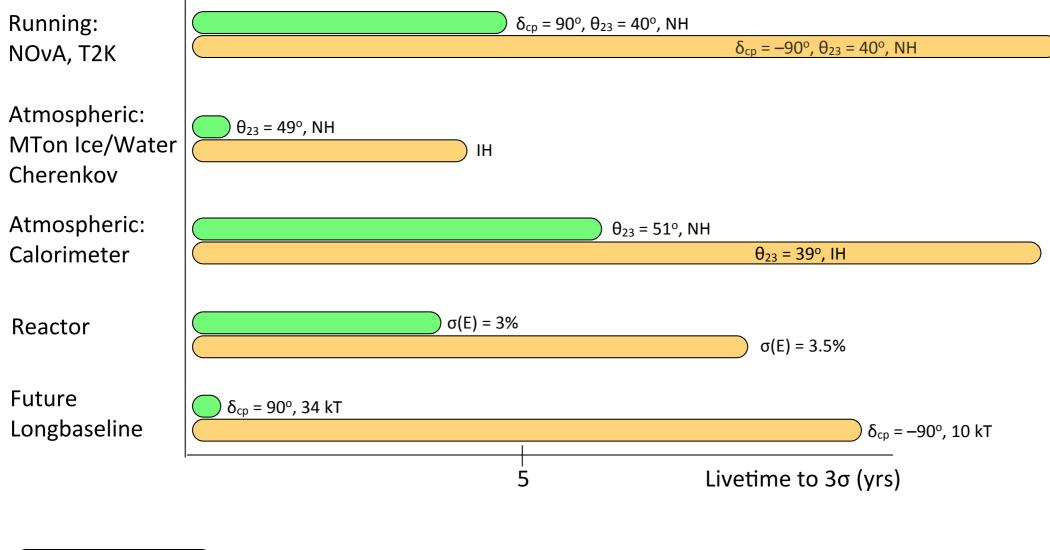
Using Down-Going Neutrinos

A



Global Context

Sensitivity to the Neutrino Mass Hierarchy







Sources: arXiv:1311.1822, arXiv:1401.2046v1, arXiv:1406.3689v1, Neutrino 2014, LBNE-doc-8087-v10